

2024 PRICE LIST

STATE OF MISSISSIPPI

MADE IN USA

Welcome to Charles Alan Incorporated

Since 1998, Charles Alan has built a reputation manufacturing exceptional products for the contract furniture market. Driven by passion to engineer the highest quality furniture, Charles Alan has been able to capture national attention by providing solutions to a contract environment that is continuously evolving. The ability to refocus and adapt has allowed Charles Alan to become a recognized leader in the industry. Charles Alan Incorporated is a HUB Certified, Woman-Owned company that manufactures all furniture in the USA.

Margaret Sevadjian

CEO | President

Charles Alan Incorporated

Table of Contents	
Conditions of Sale	2
Finish Options	4
Upholstery Options	5
Custom Capabilities	7
Shipping	8
Quick Ship	10
Lounge	12
Pull Ups	51
Barstools	66
Benches	77
Booths & Banquettes	85
Tables	88
Healthcare	114

Sustainability

Charles Alan is helping to create environmentally friendly spaces by partnering with many trend setting suppliers that share our desire to minimize the impact on the built environment. Incorporating solutions such as; "Earth-Cell" foams made from a variety of renewable resources including soy, as well as water based finishes which greatly reduce VOC's. We additionally utilize suppliers of veneers and wood products which are FSC (Forest Stewardship Council) certified. A certified chain of custody suppliers have been harnessed to complete our goal to offer ecologically friendly products. From blanket wrapping consolidated shipments within a 500 mile radius, to extending the foreseeable lifecycle of products all avenues from design, development, and installation are available. If you are applying for LEED credits please contact us early in development so that we might help to target the checklist and credits.

Construction Information

Over the years Charles Alan has been able to incorporate multiple applications for constructing solid, commercial grade furniture. Through consistent improvement in engineering, a transformation from solely using double dowel construction to the advanced mortise and tenon construction has separated Charles Alan from other manufacturers. This change has not only allowed the manufacturing process to speed up, which in turn keeps costs down, but has defined our furniture and company as a front runner for commercial applications. CNC capabilities have produced modern dovetail construction for hardwoods along with frame members for upholstery that are routed within twothousandths of an inch tolerance. All pieces are secured secondarily using multiple applications, which may include dowels, wood screws, hanger bolts and | or corner blocks for additional strength. Half-lap joints and stub-tenoning have also allowed Charles Alan to extend with confidence a five (5) year warranty. Raw materials are selected specifically for the application and demand of our customers including kiln dried, select hard maple for exposed wood applications. In addition to these advancements, many products reflect



modular construction, making repair in the field easier and less costly for customers.

Stated Sizes and Dimensions

The dimensions published in this price list and on catalog sheets are approximate, plus or minus one inch, and will vary depending on cover. Please note on your purchase order if a unit must fit within a specific space.

CONDITIONS OF SALE

Orders

Orders received via fax, e-mail or mail:

FAX	817.922.9854
EMAIL	customerservice@charlesalaninc.com
MAIL	Charles Alan Incorporated Attn: Customer Service 3446 May Street Fort Worth, TX 76110

Terms & Conditions

Terms for open accounts with standard product orders are NET 30. Orders for customers without an account will require a 50% deposit before the order is processed, and remaining balance due prior to shipping. In order to open an account, a credit application must be completed and turned into Charles Alan for assessment. Open accounts not paid within 30 days will be subject to a 1.5% finance charge per month (18% Annual). Failure to pay this fee will result in immediate change of terms to 50% down, balance due prior to shipping. All orders containing any customization will require a 50% deposit prior to the order being processed.

Acknowledgements

Every order is reviewed and acknowledged by Charles Alan. Acknowledgements will be made once the order check list has been completed and turned into Customer Service for review. Customers should check the acknowledgement thoroughly for accuracy and immediately notify Charles Alan of any discrepancies. This document represents the final written agreement between Charles Alan and the customer, superseding all previous communications regarding the order.

Pricing

Unless otherwise specified, all prices are quoted at list, FOB Origin. Prices do not include storage, cartoning, freight surcharges, taxes, or installation. *Charles Alan reserves the right to change prices without notice.*

Credit Cards

Charles Alan Incorporated accepts payment by check or the following credit cards: Visa, MasterCard, Discover and American Express. A 3.5% fee will be added to all credit card orders.

Order Changes

All order change requests must be in writing. Changes to orders may result in rescheduling of ship date. Expenses incurred due to changes will be charged to the customer. Custom design and special finish orders are not subject to revision after acknowledgement.

Returns

All Charles Alan products are made to order, and therefore no restocking or returns will be authorized.

Cancellations

All order cancellation requests must be in writing and approved by Charles Alan. Requests approved for cancellation will be subject to a service fee of \$100 NET in addition to a percentage-based fee to cover work-in-process.

Design Rights

All products and designs displayed in Charles Alan catalogs, pricelists, literature and web pages are strictly the property of Charles Alan, Inc. Rights to manufacture these products reside solely with Charles Alan, Inc. Any kind of reproduction of this property without written consent will be a violation of these rights and pursued with legal action.

Warranty

Subject to limitations set forth below, Charles Alan warrants to the original purchaser all products in this price list to be free from defects in material and workmanship for 5 years of normal commercial, single shift service from the date of shipment. This warranty applies only to products sold and installed by an authorized Charles Alan dealer or agent, and does not apply to defects in components manufactured by others such as upholstery material, casters etc. The warranty specifically excludes freight damage and damage due to misuse, alteration, negligence, abuse, accident or normal wear. This warranty does not cover grain or wood texture due to natural variations over which Charles Alan has no control. Customer's Own Material and the suitability of that material is also expressly excluded from this warranty. It is understood and agreed that the buyer's exclusive remedy for any and all losses or damages covered by this warranty shall be the repair or replacement of defective parts. Repair or replacement shall be at the exclusive decision of Charles Alan Incorporated.

FINISH OPTIONS

Standard Finishes

Charles Alan offers 17 standard finishes as listed below. The standard sealer and topcoat is a two-part conversion varnish selected for properties of durability and resistance against water and chemical damage. Polyurethane finish is available as an upgrade. Finishes are mixed prior to application, however individual items with the same finish may vary in tone and character due to natural variations in grain and texture.

Wood finish **must be** specified on all orders. No guarantees can be made as to exact match.

Finishes on walnut, except for 407, 408 and 409 are available with an upcharge of 10%.

Standard Finishes				
31	Clear Oak on Maple			
36	Royal Cherry on Maple			
37	Golden Cherry on Maple			
38	Natural Cherry on Maple			
307	Saddle on Maple			
308	Medium Walnut on Maple			
309	Noce on Maple			
310	Natural Walnut on Maple			
311	Gunstock Walnut on Maple			
312	Natural Maple on Maple			
313	Minker Orange on Maple			
314	Grand Mahogany on Maple			
315	Espresso on Maple			
407	Saddle on Walnut			
408	Medium Walnut on Walnut			
409	Noce Walnut on Walnut			
713	Ebony on Maple			

Healthcare Anti-Microbial Finish

All exposed hardwoods of Charles Alan healthcare products are finished with an anti-microbial polyurethane sealer and topcoat. Which meet or exceed AWI standard rating for 2 component urethanes and are VOC & HAPS compliant with ASTM documentation upon request. All upholstered patient chair wood components are sealed with our standard finish to build in an additional moisture resistant barrier. Internal frame members of the healthcare lines are sealed to form a moisture resistant finish. This finish regiment is available to any standard product at a 10% NET up-charge.

Custom Finishes

Charles Alan welcomes the opportunity to match customer's own finish. Once a sample has been submitted, Charles Alan will mix the custom finish to match and send out for approval. A one-time charge of \$150 NET will be added to the invoice for custom mixing of an individual finish in addition to \$25 NET per

CHARLES

ALAN

unit applied. Customers requesting a previously mixed and approved custom finish will only incur the additional cost of \$25 NET per unit. All custom finishes will require approval in writing before production begins.

Wood Finishes

Wood samples consisting of the 17 standard finishes will be made available upon request. Each sample is carefully selected to represent the wood and finish of choice. Because wood is a natural material with variation in color, grain and texture, finished products may differ slightly from the sample provided. An exact match cannot be guaranteed. Exposure to light, heat, and other environmental conditions may affect a sample's color and sheen over time. To help guard against this, please ensure the sample in reference has been in circulation no longer than (12) months from the issue date.

UPHOLSTERY OPTIONS

Customer's Own Material

Please mark all COM & COL material with the following:

- 1 Buyer's Name
- 2 Client's Name
- 3 Charles Alan Sales Order #
- 4 Product Number & Quantity
- 5 Buyer's Purchase Order #
- 6 Fabric Pattern and Number
- 7 Direction of Application Railroad (RR) standard unless stated "Up The Roll"

* Add 5% to LIST for using more than one (1) fabric

** It is very helpful to send a sample of the fabric with your Purchase Order.

COM yardage requirements shown in the price list are for plain 54 inch Railroaded material. For 54 inch material with a pattern repeat, increase the COM yardage requirements by the factor shown in the table below. For geometric patterns, or other fabrics with repeats in both directions add the vertical and horizontal repeats and use the chart below.

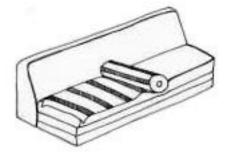
Fabric Repeat	Increase COM By:
5" & Under	10%
6" – 10"	15%
11" – 15"	20%
16" – 21"	25%
22" – 28"	28%
29" & Over	30%

For material less than 54" wide, use the following table:

Fabric Width	Increase COM By:
52"	7%
50"	10%
48"	15%
45"	25%
36"	50%

Charles Alan reserves the right to reject a fabric or leather deemed unsuitable for the application intended. COL requirements are shown in square feet and are based on hides that average a minimum of 40 useable square feet each. Increase COL footage requirements by 15% when using hides smaller than 40 useable square feet.

COM & COL material will be applied at our discretion unless specific instructions accompany the order. Normally without instructions requesting otherwise, fabric will be railroaded as shown below:



Orders with Customer's Own Material will not begin production until **ALL** materials for the order are received, unless a split-ship request has been authorized. Charles Alan is not responsible for fabric issues on COM whether it is a manufacturer's defect, or visual discrepancies within rolls of material, or between different dye lots from which the material is pulled. Customers are responsible for supplying the recommended amounts of material as stated in the reference tables.

Charles Alan | Spinneybeck Leather Program

Charles Alan and Spinneybeck have joined together to offer a leather program that achieves customer satisfaction through a commitment to excellence.

Spinneybeck Vicenza Leather is now available in all standard colors as a graded option. Memo samples are available Next Day free of charge by contacting Spinneybeck at 1.800.482.7777. All other Spinneybeck leathers as well as custom colors are also available. Contact Charles Alan customer service for details and pricing.

Tailoring

Fabrics are accurately matched and positioned according to the pattern repeats and nap direction. Unless otherwise noted, materials are applied RR (railroad laying the material out horizontally vs. up the roll). Fabric repeats are carried through multiple units to produce identical chairs.

Cushions

All of our seat cushions are made from high resiliency, urethane foam wrapped in polyester fiber. You can select soft, standard, or extra firm.

Soft cushions tend to be softer and rounder, which tends to give a piece a more casual look and feel. Unless otherwise specified standard foam will be used on all cushions and back pillows. Firm foam offers more structure and firmness.

Vinyl and leather cushions have fabric zipper bands or vents in zipper bands to facilitate air escape. Loose seat or back cushions can be affixed by means of chrome clips which snap to belts sewn to cushions. Add \$60 list per cushion.

Moisture Barrier

A moisture barrier is available at \$39.00 NET per linear yard on all Charles Alan product. Typical of our moisture barrier process is to double upholster the seat top and in-back with moisture barrier sewn into the fabric construction. While these barriers protect an upholstered core, they do not protect the cover fabric from stain. This barrier should not be used with fabrics that have been previously laminated or have inherent anti-microbial characteristics; i.e. Cryptons[™]. Contact customer service for yardage requirements and scope of application. Moisture barriers do affect the flammability of product and should not be used in areas requiring Cal 133 flame resistance procedures.

Contrasting Fabric | Welt

There is a 5% NET up-charge for contrasting fabric & welt on all Charles Alan upholstered furniture. Contact customer service for the yardage requirements. For graded fabrics use the highest grade for pricing.

CAL 117 & CAL 133

While Charles Alan makes no claim of flammability of COM(s) or COL(s) all upholstered filling components meet California Bureau of Home Furnishing Technical Bulletin 117 at no up charge and tagged with a law label attached to the dust cover or bottom of each upholstered unit.

Cal 133 Certification

An up charge of \$1500.00 NET per unit in addition to the cost of the unit and any COM(s) | COL(s) is required for each unit to be sent to an independent laboratory for the test burn. If having passed the test an up charge of \$39.00 NET per yard x the total yardage per unit covers the cost of double upholstery with a fire barrier sewn with KevlarTM thread. Cal 133 Certification is a full-scale burn test that requires that you test every combination of fabric on every piece to be installed. Please allow six weeks for testing.

Cal 133 Compliance

By ordering product Cal 133 compliant Charles Alan Inc. has not been directed to perform any testing. Our product is built to the known industry standards to reduce the flammability of upholstered product

incorporating CM (combustion modified) FPF (flexible polyurethane foams) double upholstery with furniture fire barrier blocking material sewn with Kevlar™ thread. An up charge of \$40.00 NET per yard x total yardage per piece builds in redundant layers of flame resistant technology.

CUSTOM CAPABILITIES

We at Charles Alan embrace customization and hope to work with the customer to realize most needs. Our in-house design staff can help implement small changes to standard product to conversely complete 3-D digital modeling of customized large scale projects. Please contact customer service to discuss scope of change or project. Allow 48hrs for custom pricing response after receipt of all specifications, drawings, quantities for economies of scale and any other information deemed of value for pricing purposes at which time we will deliver to you a written quote at no charge. We will work closely to turn a custom quote in the minimal timeframe however material sourcing and availability as well as the nomenclature of specific marbles and granites are but just a few examples of the criteria used to develop thorough and accurate costs. Custom orders require a 50% deposit regardless of customer credit worthiness. The deposit must be in hand before production of shop drawings and release to production. Once custom items have received proper sign off(s) no changes or cancellations will be accepted.

Power / Data Options

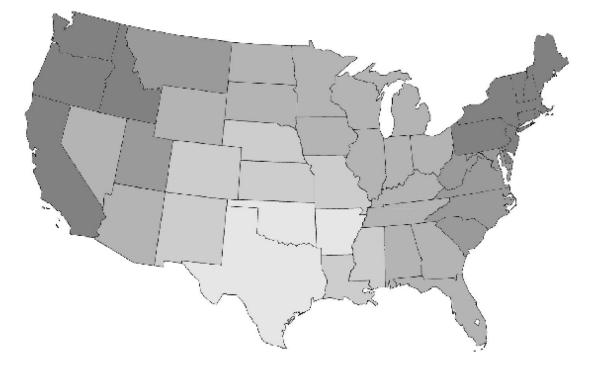
With the demand for power and charging capabilities on the rise, Charles Alan provides solutions to address these needs ranging from stand-alone, portable units to flush-mounted options on table surfaces or soft sided seating. The surface mount solutions allow users to mix and match power, USB charging and data. The flexible design can be mounted horizontally, vertically or face up in surfaces. Power and charging solutions are available as plug and go or hardwired.

Please contact customer service for information on price, configurations, sizes and finishes.

SHIPPING

The Price List includes several changes in format including the removal of shipping cost from the product list price. Zone pricing will now be added to the order as a separate line item. *(Shown as % of LIST)*

Zone 1 – 6%	Zone 2 – 7%	Zone 3 – 8%	Zone 4 – 9%	Zone 5 – 10%
Arkansas	Colorado	Alabama	Maryland	California
Oklahoma	Kansas	Arizona	Montana	Connecticut
Texas	Louisiana	Florida	North Carolina	Delaware
	Mississippi	Georgia	South Carolina	District of Columbia
	Missouri	Iowa	Utah	Idaho
	Nebraska	Illinois	Virginia	Maine
	New Mexico	Indiana	West Virginia	Massachusetts
		Kentucky		New Hampshire
		Michigan		New Jersey
		Minnesota		New York
		Nevada		Oregon
		North Dakota		Pennsylvania
		Ohio		Rhode Island
		South Dakota		Washington
		Tennessee		Vermont
		Wisconsin		



* For customers in Hawaii, Alaska & Puerto Rico, please contact customer service for pricing.

ALAN

Zone Freight Program

All freight costs will be determined as follows:

- 1. Total the COM LIST prices for your entire order
- 2. Locate on the map which zone your order will ship to and multiply the order total from line 1 by the corresponding zone % to determine the freight cost

Example:

Step 1	\$3000	(Total COM LIST Price)
Step 2	x .07	(Zone % Multiplier)
	= 210	(Freight Cost)

All orders shipped will be subject to a minimum freight charge of \$180 NET. For orders requesting a "Call Before Delivery", a charge of \$30 NET will be added to the invoice. Zone Freight pricing is dock to dock and does not include delivery inside a structure or installation of the product. All shipments are FOB Origin with freight prepaid to a single destination in the continental United States. Shipments to destinations outside the continental United States are shipped prepaid to the port of export. Please call for a shipping quote outside of the provided zones.

Warehousing

All requests to warehouse an order after completion must be in writing. In the event an order is warehoused more than (5) business days following completion, the customer will incur a storage fee at a rate of \$25 per day for the order. Payment of invoice, including warehousing fee in full, is required before shipping.

Freight Disclaimer

Prior to products being released to a carrier, each item is subjected to a 20 point freight inspection providing assurance that each product has been manufactured and packaged professionally. All products are shipped FOB Origin. Once a carrier accepts the shipment for transportation, title to the product is passed to the purchaser and Charles Alan's responsibility ceases. If shipment is received in a damaged condition, **DO NOT REFUSE SHIPMENT**. To help resolve any freight issues, please use the following as guidance:

Filing Claims

The receiving party must file any claims for loss or damage immediately with the delivering carrier following receipt of merchandise. To help the payment of claims, the following steps should be taken:

Obvious Damage Claims

- 1. If a box has visible signs of misuse or damage, immediately open the box. Be sure to make damage notation on delivery receipt and have driver sign both copies of the freight bill.
- 2. Immediately request carrier to make an inspection confirming this request by letter.
- 3. Hold damaged carton and all interior packing for carrier's inspection.
- 4. File claim after inspection. If no inspection is made, file claim within prescribed time.

Concealed Damage Claims

Best practice is to open boxes or crates as soon as possible after receipt and inspect for concealed damage

- 1. Inspect the condition of each box or crate.
- 2. Follow steps #2, #3 and #4 as shown for obvious damage.

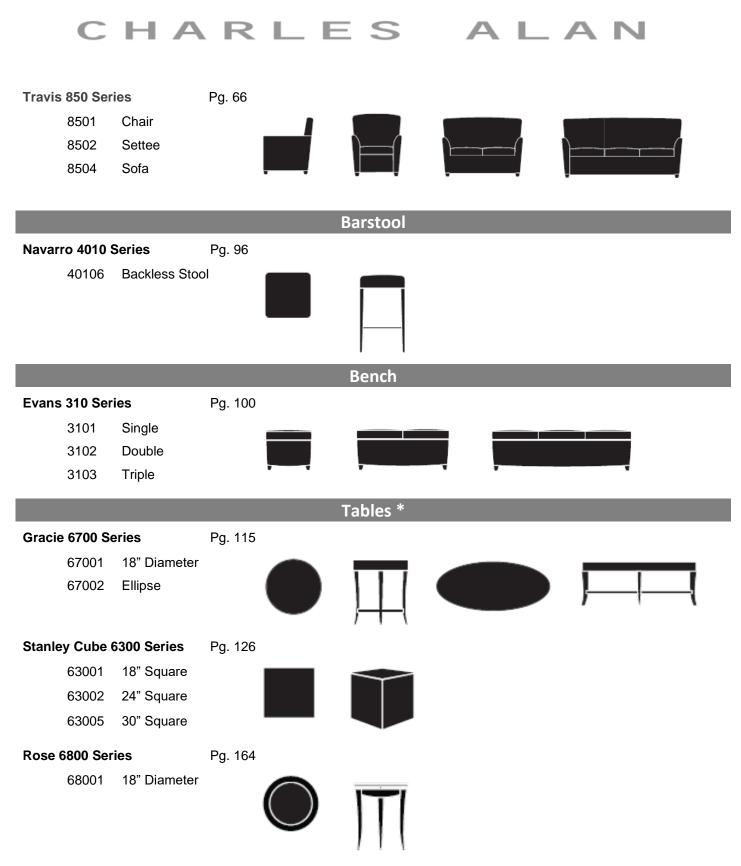
Loss

- 1. Be sure loss notation is made on delivery receipt and have driver sign both copies of the freight bill.
- 2. File claim within the prescribed time.

QUICK SHIP

Select products qualify for our Quick Ship service designed to meet sharp deadlines within fifteen **(15)** business days following receipt of all materials. Products are offered in any standard Charles Alan finish on maple. All prices remain at standard list. Customers requesting this service must clearly state Quick Ship on each Purchase Order. Purchase Orders without this stated clearly will be shipped according to the production schedule. Due to inventory levels, order volumes greater than available inventory may not fully qualify for Quick Ship service. Following receipt of such orders, a customer service representative will identify volume issues and communicate possible alternatives. Once an order has been acknowledged with Quick Ship service, changes and | or cancellations will not be permitted. Order with Quick Ship service can be placed best via e-mail to customerservice@charlesalaninc.com or fax to 817.922.9854.

		Lounge		
Austin 409 Series	Pg. 35			
4091 Chair				
4092 Settee				
4094 Sofa	—	,	ļ	
Charlie 2100 Series	Pg. 38			
21001 Chair				
21002 Settee				
21004 Sofa			<u> </u>	
Evans II 761 Series	Pg. 42			
7611 Chair	1			
7612 Settee				
7614 Sofa		ļļ		
Evans II Youth 761Y Series	Pg. 43			
761Y Chair	_/			
Llano 756 Series	Pg. 51			
7561 Chair				
7562 Settee				
7564 Sofa	Ŧ \	TT	<u>.</u> <u>.</u>	Ŧ Ŧ



* Only maple veneered wood tops available for Quick Ship tables



Lounge

Aubrey

Standard w/ stationary polished chrome X Base on adjustable glides. Optional stainless steel or aluminum disc base w/ matching column. Contact customer service for special pricing. Loose seat with loose back.

Designer: C|A Design

Specify: Base	W	D	Н	AH	AW	SH	SD
	30"	33"	34"	24"	4"	17.5"	21.25"

5011 - Chair

	COM	COL	A	В	С	D	E	F	G	Н	Ι	VICENZA LEATHER
	2791	3070	3031	3109	3187	3283	3463	3697	3841	4327	4591	4843
TT											COM Ya	ardage: 6

COL Footage: 108

Austin

S 409

VICENZA

LEATHER

4358

Coordinates w/ Austin pull-up chair, barstool and table. Curved front arm transitions into curved maple headrest. Tight seat with tight back. Available without curved maple headrest.

Designer: C|A Design

	Chair 29" W						
Specify: Finish for maple legs and top back rail	Settee 53" W	D	Н	AH	AW	SH	SD
	Sofa 77" W	35"	39.5	" 20"	2.5"	18"	22.5"

В

2624

COL

2537

А

2546

С

2702

D

2798

Е

2978

F

3212

G

3356

Н

3842

1

4106

4091 - Chair - QS



4092 - Settee - QS

T	Y	
,		-

4093 - Sofa - QS

4099 - Ottoman



3806 37	<u>А В</u> 3780 3884 А В	<u>C</u> 3988 C	D 4116	E 4356	F 4668	G 4860	<u>Н</u> 5508	I 5860 COM Ya	VICENZA LEATHER 6196 ardage: 8 botage: 144
3806 37	3780 3884	3988						5860 COM Ya	LEATHEF 6196 ardage: 8
			4116	4356	4668	4860	5508	СОМ Үа	ırdage: 8
COL	АВ	C							-
COL	АВ	C						COL Fo	ootage: 144
COL	АВ	C							
COL	A B	C							
UUL .	л D		D	Е	F	G	н	I	VICENZA LEATHEF
	4527 4657	4787	4947	5247	5637	5877	6687	7127	7547
									ırdage: 10
									otage: 180
COL	A B	С	D	E	F	G	Н	I	VICENZA LEATHER
		1498	1530	1590	1668	1716	1878	1966	2050
С									

Bowie

855

VICENZA

LEATHER

4823

COM Yardage: 7.25 COL Footage: 131

Overstuffed arms make for a residential feel. Bolt on arms, loose seat w/ tight back.

Designer: C A Design					
	Chair 37" W				
Specify: Finish for maple legs	Settee 58" W	D	H AH	AW	SH SD
	Sofa 80" W	34"	37.5" 24"	5"	19.5"

В

2718

А

2624

С

2812

D

2928

8551 - Chair



8552 - Settee

8554 - Sofa

n		6
	r	
Ц		

COM	COL	A	В	С	D	Е	F	G	Н	I	VICENZA LEATHER
3500	3850	3870	3990	4110	4258	4536	4896	5118	5868	6275	6673

Е

3146

F

3428

G

3602

Н

4190

1

4509

COM Yardage: 9.25 COL Footage: 167

	СОМ	COL	A	В	С	D	E	F	G	Н	Ι	VICENZA LEATHER
R	4199	4618	4689	4848	5007	5203	5571	6048	6342	7335	7874	8398

COM Yardage: 12.25

COL Footage: 221

Carmel

770

Please note that large prints and striped fabric patterns may become distorted due to nature of design. For contrasting welt, please contact customer service for upcharge and increased COM / COL yardage requirements. Tight seat with tight back.

Designer: /	Andrew	Gower	
-------------	--------	-------	--

	Chair 33.5" W						
Specify: Finish for maple legs	Settee 54" W	D	Н	AH	AW	SH	SD
	Sofa 76" W	31"	33.5	' 29"		18.5"	19"

7701 - Chair

	СОМ	COL	А	В	С	D	Е	F	G	н	I	VICENZA LEATHER
	1937	2131	2157	2229	2300	2388	2553	2768	2900	3345	3587	3818
<u> </u>											COM Ya	ardage: 5.5
											COL Fo	ootage: 99
7702 - Settee												
	СОМ	COL	А	В	С	D	Е	F	G	н	Ι	VICENZA LEATHER
	2906	3196	3246	3356	3467	3603	3858	4189	4393	5082	5456	5813
ji											COM Ya	ardage: 8.5
											COL Fo	ootage: 153
7704 - Sofa												
	СОМ	COL	А	В	С	D	Е	F	G	н	Ι	VICENZA LEATHER
	3484	3832	3944	4093	4243	4427	4772	5220	5496	6428	6934	7417
											COM Ya	ardage: 11.5

COL Footage: 207

Charlie

QS 2100

"T" back with bolt on arms and optional wood arm caps. For contrasting welt, please contact customer service for upcharge and increased COM / COL yardage requirements. Loose seat with tight back

Designer: Andrew Gower							
	Chair 36" W						
Specify: Finish for maple legs & arm caps *	Settee 61" W	D	Н	AH	AW	SH	SD
	Sofa 86" W	32.5"	33"	24.5"	5"	17.5"	22.5"

21001 - Chair

	СОМ	COL	A	В	С	D	E	F	G	Н	I	VICENZA LEATHER
	1702	1872	1982	2073	2164	2276	2486	2759	2927	3494	3802	4191
												ardage: 7 potage: 131
21002 - Settee												
	СОМ	COL	A	В	С	D	E	F	G	н	I	VICENZA LEATHER
	2552	2807	2912	3029	3146	3290	3560	3911	4127	4856	5252	5630
<u>j</u>											COM Ya	ardage: 9
											COL Fo	ootage: 162
21004 - Sofa												
	СОМ	COL	А	В	С	D	Е	F	G	н	1	VICENZA LEATHER
	3061	3367	3581	3750	3919	4127	4517	5024	5336	6389	6961	7507
											COM Ya	ardage: 13
											COL Fo	ootage: 234

21009 - Ottoman

СОМ	COL	А	В	С	D	Е	F	G	Н	I	VICENZA LEATHER
1059	1165	1149	1178	1208	1244	1311	1399	1453	1635	1734	1838

COM Yardage: 2.25 COL Footage: 41

* WC - Maple wood arm caps \$330.00 List

Maple wood arm caps not available for Quick Ship

26" W, 24" D, 18" H

Clairmont

Coordinates with barstools. Bolt on arms. Tight seat with tight back.

Designer: Andrew Gower						
	Chair 31" W					
Specify: Finish for maple legs	Settee 51.5" W Sofa 72" W	D 27"	H 33.5"	 	SH 18"	SD 17"

8301 - Chair

	3566 3776
2066 2273 2266 2331 2396 2476 2626 2821 2941 3346 33	
	OM Yardage: 5
C	OL Footage: 90
8302 - Settee	
COM COL A B C D E F G H	VICENZA I LEATHER
	5050 5323
	OM Yardage: 6.5
C	OL Footage: 117
8304 - Sofa	
COM COL A B C D E F G H	VICENZA I LEATHER

3720 4092 4060 4171 4281 4417 4672 5004 5208 5896 6270

COM Yardage: 8.5

COL Footage: 153

6627

830



Cole												5	580
Coordinates with Cole tables. 3/4	arm she	ll enve	elopes	tight s	eat witl	h tight	back.						
Designer: Andrew Gower													
Specify: Finish for maple legs					Settee	30.5" 54.5" 78.5"	W	D 31.5"	H 32.5"	AH 21.5"	AW 3"	SH 18"	SD 20.5"
5801 - Chair													
	СОМ	COL	А	В	С	D	Е	F	G	н	I		ENZA
	1804	1984	2034	2109	2183	2275	2448	2672	2810	3276	3529		780
											COM Y		
											COL F	ootage	: 104
5802 - Settee													
	СОМ	COL	А	В	С	D	Е	F	G	н	I		ENZA
	2454	2700	2814	2931	3048	3192	3462	3813	4029	4758	5154	5	532
j ene n (COM Y	′ardage	: 9
											COL F	ootage	: 162
5804 - Sofa													
	СОМ	COL	А	В	С	D	E	F	G	н	I		ENZA
	2946	3240	3446	3608	3771	3971	4346	4833	5133	6146	6696		221
											COM Y	'ardage	. 12 5

COM Yardage: 12.5 COL Footage: 225

Evans

760

VICENZA

LEATHER

3277

COM Yardage: 4.25 COL Footage: 77

Coordinates with lounge, pull-ups, barstools, benches and tables. Bolt on arms with optional maple arm caps are machined to mirror shape of gently curved arm. Tight seat with tight back.

Designer: Andrew Gower													
	Chair 29" W												
Specify: Finish for maple legs and arm caps *	Settee 50" W	D	Н	AH	AW	SH	SD						
	Sofa 74" W	29"	33"	25"	4.5"	18.5"							

В

2039

С

2095

D

2163

7601 - Chair



COM

1814

COL

1995

А

1984

7602 - Settee

Ī	

СОМ	COL	A	В	С	D	Е	F	G	Н	I	VICENZA LEATHER
2862	3149	3082	3154	3225	3313	3478	3693	3825	4270	4512	4743

Е

2290

F

2456

G

2558

Н

2902

Т

3089

COM Yardage: 5.5

COL Footage: 99

7604 -	Sofa
--------	------

	СОМ	COL	A	В	С	D	Е	F	G	н	Ι	VICENZA LEATHER
	3436	3779	3706	3794	3881	3989	4192	4455	4617	5164	5461	5754
											COM Ya	ardage: 6.75
											COL Fo	ootage: 122
7609 - Ottoman												
_	СОМ	COL	A	В	С	D	Е	F	G	н	Ι	VICENZA LEATHER
	1087	1196	1177	1206	1235	1271	1339	1427	1481	1663	1762	1866
											COM Ya	ardage: 2.25
	21" V	/, 21"	D, 18	" H							COL Fo	ootage: 41

* WC - Maple wood arm caps \$360.00 LIST

Evans II

QS 761

Coordinates with Evans lounge, pull-ups, barstools, benches and tables. Bolt on arms with optional maple arm caps are machined to mirror shape of gently curved arm. Tight seat with tight back.

Designer: Andrew Gower													
	Chair 32" W												
Specify: Finish for maple legs & arm caps *	Settee 56" W	D	Н	AH	AW	SH	SD						
	Sofa 82" W	31"	33"	24"	5"	17.5"							

7611 - Chair - QS

	СОМ	COL	A	В	С	D	Е	F	G	н	I	VICENZA LEATHER
	1902	2092	2092	2153	2215	2291	2434	2619	2733	3118	3327	3536
											COM Ya	ardage: 4.75
											COL Fo	ootage: 86
7612 - Settee - QS												
	СОМ	COL	А	В	С	D	E	F	G	Н	I	VICENZA LEATHER
	3005	3306	3245	3323	3401	3497	3677	3911	4055	4541	4805	5057
											COM Ya	ardage: 6
											COL F	ootage: 108
7614 - Sofa - QS												
	СОМ	COL	А	В	С	D	Е	F	G	н	I	VICENZA LEATHER
	3605	3965	3905	4002	4100	4220	4445	4737	4917	5525	5855	6170
											COM Ya	ardage: 7.5
											COL Fo	ootage: 135
7619 - Ottoman												
	СОМ	COL	A	в	С	D	E	F	G	н	I	VICENZA LEATHER
	1087	1196	1177	1206	1235	1271	1339	1427	1481	1663	1762	1866
											COM Ya	ardage: 2.25
	21" W	, 21" C), 18" H	4								ootage: 41

* WC - Maple wood arm caps \$360.00 List

Maple wood arm caps not available for Quick Ship

Evans II (continued)

761

ALAN

"T" back with bolt on arms and optional wood arm caps. For contrasting welt, please contact customer service for upcharge and increased COM / COL yardage requirements. Loose seat with tight back

Designer: Andrew Gower

Specify: Finish for maple legs & arm caps *	W	D	Н	AH	AW	SH	SD
	24"	23"	24.75'	' 17.75'	3.75"	13.25	;"

761Y - Youth Chair - QS



761Y-WC -	Youth	Chair	Wood	Caps	

++

COM	COL	А	В	С	D	Е	F	G	Н	Ι	LEATHER
1302	1432	1402	1435	1467	1507	1582	1680	1740	1942	2052	2157
										COM Ya	ardage: 2.5
										COL Fo	ootage: 45

											VICENZA
COM	COL	Α	В	С	D	Е	F	G	Н	I	LEATHER
1748	1923	1848	1880	1913	1953	2028	2125	2185	2388	2498	2603

COM Yardage: 2.5

VICENZA

COL Footage: 45

* WC - Maple wood arm caps \$360.00 List

Maple wood arm caps not available for Quick Ship

Evans II High Back

Coordinates with Evans lounge series, Evans II lounge series, Evans pull-ups, barstools, benches and tables. Bolt on arms with optional maple arm caps are machined to mirror shape of gently curved arm. Tight seat with tight back.

Designer: Andrew Gower							
	Chair 32" W						
Specify: Finish for maple legs & arm caps *	Settee 56" W	D	Н	AH	AW	SH	SD
	Sofa 82" W	31"	38"	25"	5"	17.5"	

В

2283

С

2351

D

2435

7621 - Chair



COM

2005

COL

2205

А

2215

7622 - Settee

СОМ	COL	A	В	С	D	E	F	G	н	I	VICENZA LEATHER
3245	3570	3525	3616	3707	3819	4029	4302	4470	5037	5345	5639

Е

2593

F

2797

G

2923

н

3349

Т

3580

COM Yardage: 7 COL Footage: 126

762

VICENZA

LEATHER

3810

COM Yardage: 5.25 COL Footage: 95

СОМ	COL	A	В	С	D	E	F	G	Н	Ι	VICENZA LEATHER
5613	6174	5973	6090	6207	6351	6621	6972	7188	7917	8313	8691

COM Yardage: 9

COL Footage: 162

7624 - Sofa

* WC - Maple wood arm caps \$360.00 List

French Club

Coordinates with pull-ups, barstools and tables. For contrasting welt, add 1/4 yd for the lounge chair, 1/4 yd for the ottoman, 1/2 yd for the settee and 3/4 yd for the sofa plus 5% upcharge. Tapered and turned front legs, tight seat with tight back.

Designer: Andrew Gower								
	Chair 30.5" W							
Specify: Finish for maple legs	Settee 56" W	D	Н	AH	AW	SH	SD	
	Sofa 78" W	33"	33"	27"	3.5"	18"		

7401 - Chair



COM	COL	А	В	С	D	Е	F	G	Н	I	LEATHER
2263	2489	2503	2581	2659	2755	2935	3169	3313	3799	4063	4315
										COM Ya	ardage: 6
										COL Fo	ootage: 108

7402 - Settee

7404 - Sofa

1		ſ
		1

											VICENZA
COM	COL	А	В	С	D	Е	F	G	Н	I	LEATHER
3436	3780	3806	3927	4047	4195	4472	4833	5055	5804	6211	6609

COM Yardage: 9.25 COL Footage: 167

740

VICENZA

	СОМ	COL	A	В	С	D	E	F	G	н	Ι	VICENZA LEATHER
	4310	4741	4780	4933	5086	5274	5626	6085	6367	7318	7835	8338
											COM Ya	ardage: 11.75
1 1											COL Fo	ootage: 212
7409 - Ottoman												VICENZA
	COM	COL	А	В	С	D	Е	F	G	Н	I	LEATHER
	1231	1354	1321	1350	1379	1415	1483	1571	1625	1807	1906	2010
COM Yardage: 2.2									ardage: 2.25			
22" W, 22" D, 18" H COL Footage: 41								ootage: 41				

ALAN HARLES

Gracie

860

Coordinates with Gracie pull-ups, barstools and tables. For contrasting welt, add 1/4 yd for the lounge chair, 1/4 yd for the ottoman, 1/2 yd for the settee and 3/4 yd for the sofa plus 5% upcharge. Tapered front legs, tight seat with tight back.

Designer: Andrew Gower							
	Chair 28.5" W						
Specify: Finish for maple legs	Settee 50.5" W	D	Н	AH	AW	SH	SD
Crumb hole available for healthcare applications	Sofa 73.5" W	37"	36.5"	25"	3"	18"	

В

4583

Α

4453

С

4713

D

4873

8601 - Chair



СОМ	COL	A	В	С	D	Е	F	G	н	I	VICENZA LEATHER
2701	2971	2991	3085	3179	3295	3513	3795	3969	4557	4876	5190
										COM Ya	ardage: 7.25

Е

5173

F

5563

G

5803

н

6613

7053

COL Footage: 131

COM Yardage: 11.5 COL Footage: 207

COM Yardage: 2.25

COL Footage: 41

VICENZA

LEATHER

2022

VICENZA LEATHER

7473

8602 - Settee

8604 - Sofa

Į.		ļ
-		
,		ų

											ardage: 10 potage: 180
СОМ	COL	A	В	С	D	E	F	G	Н	I	VICENZA LEATHER
4864	5351	5324	5474	5623	5807	6152	6601	6877	7808	8314	8797

f		
,		

8609 - Ottoman

1	СОМ	COL
	1243	1367
•		

28" W, 24" D, 18" H

COM

4053

COL

4458

В

1362

A

1333

С

1391

D

1427

Е

1495

F

1582

G

1636

н

1819

1918

Java Coordinates with Java benches and	tables		are "G	Stardus	st" now	vder co	ated	stool T	inht se	at with	a tight	790
		5. Lege			50 000				ight St		rugiit	
Designer: Andrew Gower												
Specify:				ţ	Settee	31" W 53" W 75" W		D 29"	H 35"	AH 23.5"	AW	SH SD 17.5" 21
7901 - Chair												VICENZA
	COM	COL	А	В	С	D	Е	F	G	Н	Ι	LEATHER
	2147	2361	2337	2399	2460	2536	2679	2864	2978	3363		3781 ′ardage: 4.75 ^c ootage: 86
7902 - Settee												
4	COM	COL	A	В	С	D	E	F	G	Н	Ι	VICENZA LEATHER
	3329	3662	3579	3660	3741	3841	4029	4273	4423	4929	5204	5476 ′ardage: 6.25
												Footage: 113
7904 - Sofa												VICENZA
	COM	COL	А	В	С	D	Е	F	G	Н	Ι	LEATHER
	3936	4330	4236	4334	4431	4551	4776	5069	5249	5856	6186 COM Y	6501 ′ardage: 7.5

COM Yardage: 7.5 COL Footage: 135

Julie

500

VICENZA

LEATHER

3776

Coordinates with Julie banquette seating. Banded wood base, floats above maple legs. L-Series (loose seat) available with loose cushions. Seat cushion attached with D-rings. T-Series (tight seat) available with a tight seat and tight back.

Designer: C A Design							
	Chair 27" W						
Specify: Finish for maple legs	Settee 54" W	D	Н	AH	AW	SH	SD
	Sofa 81" W	30.5"	32"			18"	

В

А

1895 2085 2115 2187

С

2258

D

2346

5001-L - Chair



COM

COL

5002-L	- Settee

5004-L - Sofa

												VICENZA
_	COM	COL	А	В	С	D	Е	F	G	Н	I	LEATHER
_	3052	3357	3492	3635	3778	3954	4284	4713	4977	5868	6352	6814

F

2726

G

2858

н

3303

1

3545

Е

2511

COM Yardage: 11 COL Footage: 198

COM Yardage: 5.5 COL Footage: 99

СОМ	COL	A	В	С	D	Е	F	G	Н	Ι	VICENZA LEATHER	
3497	3847	3977	4133	4289	4481	4841	5309	5597	6569	7097	7601	

COM Yardage: 12 COL Footage: 216

<u> </u>	

Julie

500

VICENZA

LEATHER

3136

Coordinates with Julie banquette seating. Banded wood base, floats above maple legs. L-Series (loose seat) available with loose cushions. Seat cushion attached with D-rings. T-Series (tight seat) available with a tight seat and tight back.

Designer: C A Design							
	Chair 27" W						
Specify: Finish for maple legs	Settee 54" W	D	Н	AH	AW	SH	SD
	Sofa 81" W	30.5	5" 32"			18"	

В

1980

С

2032

D

2096

5001-T - Chair



5002-T - S	ettee
------------	-------

5004-T - Sofa

СОМ	COL	A	В	С	D	E	F	G	Н	Ι	VICENZA LEATHER
2806	3086	3126	3230	3334	3462	3702	4014	4206	4854	5206	5542

Е

2216

F

2372

G

2468

Н

2792

Т

2968

COM Yardage: 4 COL Footage: 72

COM Yardage: 8 COL Footage: 144

	СОМ	COL	A	В	С	D	Е	F	G	Н	I	VICENZA LEATHER
	3379	3717	3919	4094	4270	4486	4891	5417	5741	6835	7429	7996
/ /											COM Ya	ardage: 13.5

COL Footage: 243

* (T) Series offered with a rounded front and rear seat: Option as -MK (Prices and Specs same as (T)



COM

COL

1768 1945

А

1928

840

Lindsay Legs are made from clear anodized 1/8" aluminum tubing. Modular construction with a tight back & seat.

Designer: Andrew Gower					Chair	<u>م</u> م ٦"	1.47					
Specify:					Settee	30.5" 51.5" 72.5"	W	D 31.5"	H 33"	AH 25.5"	AW 5"	SH SD 17"
3 401 - Chair												
	СОМ	COL	А	В	С	D	E	F	G	н	I	VICENZA LEATHEF
	1789	1968	2019	2094	2169	2261	2433	2657	2795	3261	3514	3765
												ardage: 5.75
											COL F	ootage: 104
3402 - Settee												
	СОМ	COL	A	В	С	D	E	F	G	н	Ι	VICENZA LEATHEF
	2688	2957	3028	3139	3249	3385	3640	3972	4176	4864	5238	5595
												ardage: 8.5
											COL F	ootage: 153
3404 - Sofa												
	СОМ	COL	A	В	С	D	E	F	G	Н	I	VICENZA LEATHEF
F-+	3386	3725	3826	3969	4112	4288	4618	5047	5311	6202	6686	7148
											COM Y	ardage: 11

COL Footage: 198

Llano

756

Legs are made from solid hardwood and are offered tapered & turned or plain tapered. Modular construction with a tight back, loose seat.

Designer: C|A Design

	Chair 35" W						
Specify: Finish for legs, turned or tapered	Settee 59" W	D	Н	AH	AW	SH	SD
	Sofa 83" W	34"	34.5	" 27"	7"	17"	

7561 - Chair

	СОМ	COL	A	В	С	D	Е	F	G	н	Ι	VICENZA LEATHER
	1883	2071	2123	2201	2279	2375	2555	2789	2933	3419	3683	3935
T T T											COM Ya	ardage: 6
											COL F	ootage: 108
7562 - Settee												
	СОМ	COL	А	В	С	D	E	F	G	н	I	VICENZA LEATHER
	2899	3189	3259	3376	3493	3637	3907	4258	4474	5203	5599	5977
T T											COM Ya	ardage: 9
											COL F	ootage: 162
7564 - Sofa												
	СОМ	COL	A	В	С	D	E	F	G	н	Ι	VICENZA LEATHER
	3496	3846	3976	4132	4288	4480	4840	5308	5596	6568	7096	7600
T T											COM Ya	ardage: 12
											COL F	ootage: 216

* Also Available with a straight back design

** Nailhead Trim - additional 10%

Manduba

871

Coordinates with 872 Sheduba series. Wood banded base with a "T" seat. 3/4 arms and curved back ,with tight seat and tight back.

Designer: Andrew Gower

	Chair 32.5" W						
Specify: Finish for exposed base & legs	Settee 58" W	D	Н	AH	AW	SH	SD
Pillows - bolsters available - CALL for yds and upcharge	Sofa 81" W	32"	34.7	5" 21.5'	I	18.75	5" 21"

8711 - Chair



СОМ	COL	A	В	С	D	Е	F	G	Н	I	VICENZA LEATHER
2306	2537	2516	2584	2652	2736	2894	3099	3225	3650	3881	4111

COM Yardage: 5.25 COL Footage: 95

8712 - Settee

ן ח	
,	

СОМ	COL	A	В	С	D	Е	F	G	Н	I	VICENZA LEATHER
3628	3991	3978	4092	4206	4346	4608	4949	5159	5868	6253	6630

COM Yardage: 8.75 COL Footage: 158

8714 - Sofa

	COL	А	В	С	D	Е	F	G	н	I	VICENZA LEATHER	
c –	5193	5151	5291	5431	5603	5925	6344	6602	7473	7946	8407	-

COM Yardage: 10.75 COL Footage: 194



Merced

820

VICENZA

LEATHER

4583

Bolt on arms. Tight seat with tight back.

Designer: Andrew Gower							
	Chair 30.5" W						
Specify: Finish for maple legs	Settee 54.5" W	D	Н	AH	AW	SH	SD
	Sofa 78.5" W	33"	46.5"	25.5"	4"	18"	20"

В

А

2189 2408 2469 2560

С

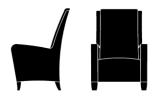
2651

D

2763

COM COL

8201 - Chair



8202 - 3	Settee
----------	--------

8204 - Sofa

-	

COL Footage: 126
VICENZA

Е

F

2973 3246 3414

G

Н

3981

1

4289

COM Yardage: 7

COM	COL	А	В	С	D	Е	F	G	Н	I	LEATHER
3285	3614	3685	3815	3945	4105	4405	4795	5035	5845	6285	6705

COM Yardage: 10 COL Footage: 180

СОМ	COL	A	В	С	D	E	F	G	Н	Ι	VICENZA LEATHER
3941	4335	4441	4603	4766	4966	5341	5828	6128	7141	7691	8216

COM Yardage: 12.50 COL Footage: 225

* Nailhead Trim - additional 10%

Monterey

710

Coordinates with pull-up chair. Modernized club arm with waterfall tight seat with tight back. Luggage stiching detail on arm pad and back.

Designer: Andrew Gower							
	Chair 32" W						
Specify: Finish for maple legs	Settee 55" W	D	Н	AH	AW	SH	SD
	Sofa 78" W	31"	33.5"	25.5"	5"	19"	

7101 - Chair



_	СОМ	COL	A	В	С	D	E	F	G	н	I	VICENZA LEATHER
	2031	2234	2261	2336	2410	2502	2675	2899	3037	3503	3756	4007
											COM Ya	ardage: 5.75

COL Footage: 104

7102 - Settee

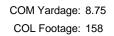
7104 - Sofa

١	Ť	

СОМ	COL	A	В	С	D	E	F	G	н	I	VICENZA LEATHER
3096	3406	3376	3467	3558	3670	3880	4153	4321	4888	5196	5490

COM Yardage: 7 COL Footage: 126

СОМ	COL	A	В	С	D	Е	F	G	Н	I	VICENZA LEATHER	_
3731	4104	4081	4195	4309	4449	4711	5052	5262	5971	6356	6733	





Rawlins

780

Fiberglass arm caps and bolt on arms with tight seat and tight back. For contrasting welt, please contact customer service for upcharge and increased COM / COL yardage requirements.

Designer: Andrew Gower	Chair 36" W					
	Settee 58" W					
Specify: Finish for maple legs	Sofa 80" W	D	Н	AH	AW	SH SD
	Armless 35.5" W	34"	37"	27"	NA	18.5" 20"

7801 - Chair

	СОМ	COL	A	В	С	D	Е	F	G	н	Ι	VICENZA LEATHER
	2150	2365	2420	2508	2596	2704	2906	3169	3331	3878	4175	4468
											COM Ya	ardage: 6.75
											COL Fo	ootage: 122
7802 - Settee												
	СОМ	COL	А	В	С	D	Е	F	G	н		VICENZA LEATHER
	3281	3609	3651	3771	3891	4039	4317	4677	4899	5649	6056	6454
											COM Ya	ardage: 9.25
												ootage: 167
7804 - Sofa												
	СОМ	COL	A	В	С	D	Е	F	G	н	I	VICENZA LEATHER
	3934	4328	4404	4557	4710	4898	5250	5709	5991	6942	7459	7962
											COM Ya	ardage: 11.75
												ootage: 212
7805 - Armless												
	СОМ	COL	A	В	С	D	Е	F	G	Н	I	VICENZA LEATHER
	1707	1878	1877	1932	1988	2056	2183	2349	2451	2795	2982	3170
											COM Ya	ardage: 4.25
											COL Fo	ootage: 77

Rawlins

780

Fiberglass arm caps and bolt on arms with tight seat and tight back. For contrasting welt, please contact customer service for upcharge and increased COM / COL yardage requirements.

Designer: Andrew Gower	Chair 36" W						
	Settee 58" W						
Specify: Finish for maple legs	Sofa 80" W	D	Н	AH	AW	SH	SD
	Armless 35.5" W	34"	37"	27"	NA	18.5"	20"

7809 - Ottoman

COM	COL	A	В	С	D	Е	F	G	Н	Ι	VICENZA LEATHER
1250	1375	1340	1369	1398	1434	1502	1590	1644	1826	1925	2029
25" W	, 24" C), 17" H	4								ardage: 2.25 ootage: 41

Royal

750

Coordinates with Royal youth chair. Fiberglass arm caps on oversized club arm. For contrasting welt, add 1/2 yd for lounge chair, 3/4 yd for settee, 1 yd for sofa,1/4 yd for ottoman, plus 5% upcharge. Tight seat with tight back.

Designer: Andrew Gower	Chair 36" W						
	Settee 58" W						
Specify: Finish for maple legs	Sofa 80" W	D	Н	AH	AW	SH	SD
	Armless 31" W	32.5"	38"	27"	8"	18"	

7501 - Chair



СОМ	COL	А	В	С	D	Е	F	G	н	I	VICENZA LEATHER
2187	2406	2467	2558	2649	2761	2971	3244	3412	3979	4287	4581
										COM Ya	ardage: 7

Е

4435

D

4150

F

G

4805 5033

н

5803

Т

6221

COL Footage: 126


VICENZA

LEATHER

6620

7502 - Settee

7504 - Sofa



COM

3371

COL

3708

А

3751

В

3874

С

3998

											ardage: 9.5 potage: 171
СОМ	COL	A	в	С	D	E	F	G	Н	I	VICENZA LEATHER
3934	4328	4424	4584	4743	4939	5306	5784	6078	7070	7609	8133
											ardage: 12.25 potage: 221
СОМ	COL	A	в	С	D	E	F	G	н	I	VICENZA LEATHER
1707	1878	1887	1946	2004	2076	2211	2387	2495	2859	3057	3246

COM Yardage: 4.5 COL Footage: 81

7505 -	Armless	Chair



Royal

750

Coordinates with Royal youth chair. Fiberglass arm caps on oversized club arm. For contrasting welt, add 1/2 yd for lounge chair, 3/4 yd for settee, 1 yd for sofa,1/4 yd for ottoman, plus 5% upcharge. Tight seat with tight back.

Designer: Andrew Gower					Chair	36" W						
				:	Settee	58" W						
Specify: Finish for maple legs					Sofa	80" W		D	Н	AH	AW	SH SD
				Ar	mless	31" W		32.5	38"	27"	8"	18"
7509 - Ottoman												
												VICENZA
	COM	COL	А	В	С	D	Е	F	G	Н	I	LEATHER
	1250	1375	1340	1369	1398	1434	1502	1590	1644	1826	1925	2029
											COM Y	ardage: 2.25
	26" W	, 24" C	D, 18" I	Н							COLF	ootage: 41
750Y - Youth Chair												
												VICENZA
	COM	COL	А	В	С	D	Е	F	G	Н	I	LEATHER

28" W, 26.5" D, 29.5" H, 20.5" AH, 6" AW, 14" SH

1519 1671 1699 1757 1816 1888 2023 2198 2306 2671 2869 3058

COM Yardage: 4.5

COL Footage: 81

www.charlesalaninc.com

Sarah

500

Sarah												5	59C
Coordinates with Sarah tables. Mo	odular co	onstruc	ction w	ith a t	ight sea	at and t	ight b	ack.					
Designer: Andrew Gower													
Specify: Finish for maple legs					Settee	32" W 56" W 80" W		D 34.75	H " 31"	AH 24.5"	AW 4"	SH 19"	SD 22"
901 - Chair													
	СОМ	COL	А	В	С	D	Е	F	G	н	I		ENZA THER
	1823	2005	2063	2141	2219	2315	2495	2729	2873	3359	3623		875
, ; ;											COM Y	-	
902 - Settee											COL F	ootage	: 108
													ENZA
	COM 3004	COL 3304	A 3384	B 3507	C 3631	D 3783	E 4068	F 4438	G 4666	H 5436	l 5854		THER 253
ļ											COM Y	′ardage	: 9.5
											COL F	ootage	: 171
904 - Sofa													ENZA
	СОМ	COL	А	В	С	D	Е	F	G	н	I		
	3604	3965	4114	4280	4446	4650	5032	5530	5836	6868	7429	7	974

COM Yardage: 12.75 COL Footage: 230

Sheduba

872

Coordinates with Manduba lounge series. Wood banded base with "T" seat. Curved back with tight seat and tight back.

Designer: C|A Design

	Chair 30" W						
Specify: Finish for exposed base and legs	Settee 58" W	D	Н	AH	AW	SH	SD
Pillows & bolsters available - CALL for upcharge and yardage	Sofa 81" W	32"	34.75	"		18.75"	21"

8721 - Chair

	СОМ	COL	А	В	С	D	Е	F	G	н	I	VICENZA LEATHER
	1998	2198	2168	2224	2279	2347	2474	2640	2742	3086	3273	3461
											COM Ya	ardage: 4.25
											COL F	ootage: 77
8722 - Settee												
	0014		•	P	0	5	F	-	0			VICENZA
	COM 3259	COL 3585	A 3569	B 3670	C 3771	D 3895	E 4127	F 4429	G 4615	H 5243	5584	LEATHER 5919
											COM Ya	ardage: 7.75
											COL F	ootage: 140
8724 - Sofa												
	СОМ	COL	А	в	С	D	Е	F	G	н	ī	VICENZA LEATHER

_	COM	COL	А	В	С	D	Е	F	G	Н	I	LEATHER
	4351	4786	4741	4867	4994	5150	5443	5823	6057	6847	7276	7695

COM Yardage: 9.75 COL Footage: 176


ALAN HARLES

Soma

Coordinates with Soma sectional, armless tablet series, pull-ups, benches and tables. Standard Soma legs are 1-1/2" clear anodized aluminum tubing bolted to a 1 1/8" thick maple banded platform. Optional casters are two locking, two free. Modular construction with maple plinth base. Tight seat with tight back.

Designer: Andrew Gower							
Specify: Finish for base & optional tablets & arms, legs or casters	Chair 38" W						
Optional: wood arm caps @ \$330 LIST/set, tablet arm @ \$360 LIST/ea	Settee 62" W	D	Н	AH	AW	SH	SD
Specify R or L	Sofa 86" W	32.75"	34"	25.5"	6.5"	17.5"	

6901 - Chair



СОМ	COL	A	В	С	D	Е	F	G	н	I	VICENZA LEATHER
2404	2645	2684	2775	2866	2978	3188	3461	3629	4196	4504	4798
										COM Ya	ardage: 7

COL Footage: 126

690

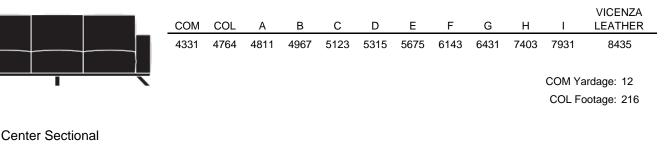
6902 - Settee

6904 - Sofa



СОМ	COL	A	В	С	D	E	F	G	н	I	VICENZA LEATHER
3608	3968	3968	4085	4202	4346	4616	4967	5183	5912	6308	6686

COM Yardage: 9 COL Footage: 162



											VICENZA
COM	COL	А	В	С	D	Е	F	G	Н	I	LEATHER
1074	1182	1174	1207	1239	1279	1354	1452	1512	1714	1824	1929
										COM Ya	ardage: 2.5
24" W	, 32.75	5" D, 3	4" H, 1	7" SH						COL Fo	ootage: 45







Soma

Coordinates with Soma sectional, armless tablet series, pull-ups, benches and tables. Standard Soma legs are 1-1/2" clear anodized aluminum tubing bolted to a 1 1/8" thick maple banded platform. Optional casters are two locking, two free. Modular construction with maple plinth base. Tight seat with tight back.

Designer: Andrew Gowe	er								Plan:			
pecify: Finish for base & optional t	ablets & arms	s, legs o	r caster	S					i iaii.			
ptional: wood arm caps @ \$330 LIST	/set, tablet ar	m@\$3	860 LIST	⁻/ea, spe	ec R or I				-			
906 - Starter Left												
	СОМ	COL	A	В	С	D	Е	F	G	н	1	VICENZA LEATHER
	1789	1968	1949	2001	2053	2117	2237	2393	2489	2813	2989	3157
	0411.00	00.7		4				011				ardage: 4
	31" VV	, 32.73	5° D, 3	4" H, 2	25" AH	, / AV	V, 17"	SH			COL F	ootage: 72
907 - Starter Right												
	COM	COL	A	В	С	D	Е	F	G	н	Ι	VICENZA LEATHER
	1789	1968	1949	2001	2053	2117	2237	2393	2489	2813	2989	3157
											COM Ya	ardage: 4
	31" W	, 32.7	5" D, 3	4" H, 2	25" AH	, 7" AV	V, 17"	SH			COL Fo	ootage: 72
908 - Corner Unit												
	COM	COL	А	В	С	D	Е	F	G	н	Ι	VICENZA LEATHER
	1789	1968	2009	2081	2152	2240	2405	2620	2752	3197	3439	3670
7							_					ardage: 5.5
	35.75	' W, 32	2.75" E), 34" I	H, 25",	17" Sł	-1				COL Fo	ootage: 99
909 - Ottoman												
	COM	COL	А	В	С	D	Е	F	G	н	Ι	VICENZA LEATHER
	1530	1683	1620	1649	1678	1714	1782	1870	1924	2106	2205	2309
2 2											COM Ya	ardage: 2.25
	25" W	, 25" E), 17.5	"Н							COL F	ootage: 41

Soma

Coordinates with Soma sectional, armless tablet series, pull-ups, benches and tables. Standard Soma legs are 1-1/2" clear anodized aluminum tubing bolted to a 1 1/8" thick maple banded platform. Optional casters are two locking, two free. Modular construction with maple plinth base. Tight seat with tight back.

Designer: Andrew Gower

	Specify Left or Right sitting.	
6961-R	Right Arm - Oval	9.5" x 14.5"
6961-L	Left Arm - Oval	9.5" x 14.5"
6971-R	Right Arm - Oval	12" x 16"
6971-L	Left Arm - Oval	12" x 16"
6981-R	Right Arm - Rectangular	9" x 12"
6981-L	Left Arm - Rectangular	9" x 12"
6991-R	Right Arm - Rectangular	10" x 15"
6991-L	Left Arm - Rectangular	10" x 15"

Specify: Maple Tablet Arm optional from list below @ \$360 LIST/ea.

Soma Armless

Coordinates with Soma lounge, sectional, pull-ups, benches and tables. Standard Soma legs are 1-1/2" clear anodized aluminum tubing bolted to a 1 1/8" thick maple banded platform. Optional casters are two locking, two free. Modular construction with maple plinth base. Tight seat with tight back.

Designer: Andrew Gower												
						27" W						
					Settee			D	Н	AH	AW	SH SD
					Sofa	81" W		33"	34"	25"		17.5"
921 - Chair												
	СОМ	COL	А	В	С	D	Е	F	G	н	ī	VICENZA LEATHEI
	1630	1793	1780	1829	1877	1937	2050	2196	2286	2590	2755	2922
											COM Y	ardage: 3.7
											COL F	ootage: 68
922 - Settee												
	СОМ	COL	A	В	С	D	Е	F	G	н	Т	
	2443	2687	2723	2814		3017	3227	3500	3668	4235	4543	4837
ø0											СОМ Ү	'ardage: 7
											COL F	Footage: 126
24 - Sofa												
	СОМ	COL	А	В	С	D	E	F	G	н	I	VICENZ
	2935	3228	3315	3438	3562	3714	3999	4369	4597	5367	5785	6184
<u> </u>											СОМ Ү	'ardage: 9.5
												ootage: 171
Decify: Left or Right sitting - Wil	son Art	standa	ard lan	ninate		Tablet:	1					
with tee mold edging for								LIST f	or opti	onal ta	blet ar	т
Finish for base platform						6962-F			, Arm -			12" x 16"
•								-				

Casters are standard (two locking, two free)

Aluminum Soma legs are available at the same price

MADE IN USA

6962-L

6982-R

6982-L

Left Arm - Oval

For width including tablet, add 8.25" per tablet

Right Arm - Rectangular 12" x 16"

Left Arm - Rectangular 12" x 16"

12" x 16"

Sonora

510

Elegant, clean lines with a curved front arm transition from 20.25" AH to 33" H. Tight back with loose seat. Solid maple hardwood exposed band and legs.

Designer: C A Design							
	Chair 31" W						
Specify: Finish	Settee 58" W	D	Н	AH	AW	SH	SD
	Sofa 86" W	32.5"	33"		2"	20"	22.5"

5101 - Chair

	СОМ	COL	A	в	С	D	E	F	G	н	Ι	VICENZA LEATHER
	2114	2326	2364	2445	2527	2627	2814	3058	3208	3714	3989	4261
,; ,;											COM Ya	ardage: 6.25
											COL Fo	ootage: 113
5102 - Settee												
	СОМ	COL	A	В	С	D	Е	F	G	н	I	VICENZA LEATHER
	3121	3434	3521	3651	3781	3941	4241	4631	4871	5681	6121	6541
17 1											COM Ya	ardage: 10
											COL Fo	ootage: 180
5104 - Sofa												

COM	COL	A	В	С	D	Е	F	G	н	Ι	VICENZA LEATHER
3805	4186	4305	4468	4630	4830	5205	5693	5993	7005	7555	8080

COM Yardage: 13 COL Footage: 225

17		ī	

С

2172

В

2016 2094

Е

2448

D

2268

F

2682

G

2826

Н

3312

AW

4"

1

3576

COM Yardage: 6 COL Footage: 108

SH

18.5"

850

SD

VICENZA

LEATHER

3828

Travis			C	QS
"T" back, bolt on arms. Tight back with loose seat.				
Designer: C A Design				
	Chair 31" W			
Specify: Finish for maple legs	Settee 51" W	D	Н	AH
	Sofa 75" W	33"	37"	25"

А

COM COL

1953

1776

8501 - Chair - QS



8502 - Settee - QS

8504 - Sofa - QS

8509 - Ottoman



	COM 2673	COL 2941	A 3023	B 3137	C 3251	D 3391	E 3653	F 3995	G 4205	H 4913	l 5298	VICENZA LEATHER 5675
											COM Ya	ardage: 8.75
-											COL Fo	ootage: 158
	СОМ	COL	А	В	С	D	E	F	G	Н	I	VICENZA LEATHER
	3299	3629	3709	3842	3976	4140	4447	4847	5093	5923	6374	6814
												ardage: 10.25 potage: 185
												<u>-</u>
	СОМ	COL	A	В	С	D	E	F	G	Н	I	VICENZA LEATHER
	1042	1147	1132	1162	1191	1227	1294	1382	1436	1618	1717	1821
											COM Ya	ardage: 2.25
	22" W	, 22" C), 18" H	4								ootage: 41

HARL . .

Tuxedo

2000

Mitered and luggage stitched details around outer chair shell. Loose seat with loose back. **Designer: C|A Design** Chair 32" W Settee 57" W D Н AH AW SH SD 32" Sofa 82" W 30" 24" 3" 17" 20001 - Chair VICENZA COM С D Е F G н LEATHER COL Α В 2345 1812 1993 2072 2156 2241 2540 2949 3476 4035 2793 3762 COM Yardage: 6.5 COL Footage: 117 20002 - Settee VICENZA LEATHER COM COL R С D Е F G А н 2989 3097 3220 3344 3496 3781 4151 4379 5149 5567 5966 2717 COM Yardage: 9.5 COL Footage: 171 20004 - Sofa VICENZA COM COL А В С D Е F G н LEATHER 3261 3587 3761 3924 4086 4286 4661 5149 5449 6461 7011 7536 COM Yardage: 12.5 COL Footage: 225

Specify: Luggage stitching is standard. Welting can be substituted for a 5% upcharge Cushion and back strap anchors can be specified at an additional \$45 LIST/cushion Ebony finish on the mitered hardwood plinth base is standard

Options: Optional C|A finishes at no upcharge

Optional legs available, reference Charlie series (2100) Four inch arm available - add: Chair \$110 LIST Settee \$140 LIST Sofa \$165 LIST

* Overall depth is increased by (1) inch

* Overall width is increased (2) inches

Tuxi						
Coordinates with	Tuxi bonchos and tables	Turnod cloar	anodizod al	uminum logo	Tight cost with	attack

Coordinates with Tuxi benches and tables. Turned clear anodized aluminum legs. Tight seat with attached back.

Designer: Andrew Gower							
	Chair 34" W						
Specify: Wood legs available @ 5% LIST upcharge	Settee 58" W	D	Н	AH	AW	SH	SD
	Sofa 82" W	31.75"	31"	24.5"	5.5"	18"	

21201 - Chair



21202 - Settee

I		ŗ

-

21204 - Sofa

<u>n</u>		
		Т

VICENZA С F G LEATHER COM COL В D Е Н А Т 2049 2254 2279 2429 2521 2693 3055 4025 2354 2917 3521 3774

> COM Yardage: 5.75 COL Footage: 104

2120

											VICENZA
COM	COL	А	В	С	D	Е	F	G	Н	I	LEATHER
3099	3409	3459	3576	3693	3837	4107	4458	4674	5403	5799	6177

COM Yardage: 9 COL Footage: 162

												VICENZA
_	COM	COL	А	В	С	D	Е	F	G	Н	I	LEATHER
_	3683	4052	4163	4319	4475	4667	5027	5495	5783	6755	7283	7787

COM Yardage: 12 COL Footage: 216

Urban

880

Designer: C A Design												
					Chair	29" W						
Specify:					Settee			D	Н	AH	AW	SH SD
					Sofa	82" W		26"	27"	24"	3.5"	18.75" 21"
801 - Chair												
	СОМ	COL	A	В	С	D	Е	F	G	н	Т	VICENZA LEATHEF
	2189	2408	2389	2454	2519	2599	2749	2944	3064		3689	3899
											СОМ Ү	ardage: 5
											COL F	ootage: 90
802 - Settee												
	СОМ	COL	А	В	С	D	Е	F	G	н		VICENZA LEATHEF
	3280	3608	3580	3677	3775	3895	4120	4412	4592	5200	5530	5845
												ardage: 7.5
											COL F	ootage: 135
804 - Sofa												
	СОМ	COL	А	В	С	D	E	F	G	н	Ι	VICENZA LEATHEF
	3937	4331	4337	4467	4597	4757	5057	5447	5687	6497	6937	7357
											COM Y	ardage: 10

COM Yardage: 10 COL Footage: 180

Α HARLE LA S

Ventura

685

Coordinates with Ventura bench. Boxed upholstered arms and seat with veneered wood ends and back on top of a 1 1/2" square tubing, 14 gauge steel base, "Stardust" powder coated. Tight seat with attached back.

Designer: Andrew Gower						
	Chair 36" W					
Specify: Finish for veneered wood surround	Settee 60" W	D	Н	AH	AW	SH
	Sofa 84" W	34"	33'	25"	6"	18"

6851 - Chair



COM

4416

COL

4858

Α

4696

В

4787

С

4878

D

4990

6852 - Settee

6854 - Sofa

VICENZA F LEATHER В С D Е G н А Т 3381 3433 3485 3549 3669 3825 3921 4245 4589 4421

Е

5200

F

5473

G

5641

н

6208

COM Yardage: 4

COL Footage: 72

VICENZA

LEATHER

6810

COM Yardage: 7

6516

COL Footage: 126

											VICENZA
COM	COL	А	В	С	D	Е	F	G	Н	I	LEATHER
5303	5834	5703	5833	5963	6123	6423	6813	7053	7863	8303	8723

COM Yardage: 10 COL Footage: 180

Ζ						8	315
Coordinates with Z pull-ups							
Designer: C A Design							
Specify: Finish on maple legs	W	D	Н	AH	AW	SH	SD
	32"	27"	33"	NA	NA	19"	

8151 - Chair



СОМ	COL	A	В	С	D	E	F	G	Н	Ι	VICENZA LEATHEF
1936	2129	2046	2081	2117	2161	2244	2351	2417	2640	2761	2886

COM Yardage: 2.75 COL Footage: 50

Pull Up

Austin

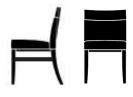
4090

Coordinates with Austin lounge, barstool and table series. Curved maple top back rail, side stretchers, curved back legs, frame is constructed out of hardwood.

Designer: C|A Design

Specify: Finish on maple frame	Armless 19.5" W	D	н	AH	AW	SH	SD
	w/ Arms 23" W	24"	34"			18"	

40908 - Pull Up



СОМ	COL	A	В	С	D	E	F	G	н	I	VICENZA LEATHER
1401	1541	1461	1481	1500	1524	1569	1628	1664	1785	1851	1914
											ardage: 1.5 potage: 27

40909 - Pull Up w/ Arms

• •	• •

											VICENZA
COM	COL	А	В	С	D	Е	F	G	Н	I	LEATHER
1567	1724	1627	1647	1666	1690	1735	1794	1830	1951	2017	2080

COM Yardage: 1.5

COL Footage: 27

Bailey

Features rolled arms with a tight seat and tight back. Beaded, mitered wood edge with flared maple legs.

Designer: C|A Design

Specify: Finish on maple frame	W	D	Н	AH	AW	SH	SD
	30"	31"	33.5	"		18"	21.75"

8111 - Pull Up



СОМ	COL	А	В	С	D	E	F	G	Н	I	VICENZA LEATHER	
2233	2456	2413	2471	2530	2602	2737	2912	3020	3385	3583	3772	

COM Yardage: 4.5 COL Footage: 81

Charlotte

Steam bent maple arms that are available in any standard maple finish. Tight seat with tight back.

COM COL

1791

1628

Designer: Andrew Gower							
	w/ Skirt 22.5" W						
Specify: Finish on maple frame	w/ Arms 25" W	D	Н	AH	AW	SH	SD
	Pull Up 22.5" W	28"	42.5	"		19"	19"

В

1814

А

1768

С

1859

D

1915

7301 - Pull Up w/ Skirt



7311 - Pull Up w/ Arms

7321 - Pull Up

СОМ	COL	A	В	С	D	Е	F	G	Н	Ι	VICENZA LEATHER
2014	2215	2114	2146	2179	2219	2294	2391	2451	2654	2764	2869

Е

2020

F

2157

G

2241

Н

2524

1

2678

COM Yardage: 2.5 COL Footage: 45

COM Yardage: 3.5 COL Footage: 63

730

VICENZA

LEATHER

2825

											VICENZA
COM	COL	А	В	С	D	Е	F	G	Н	I	LEATHER
1451	1596	1551	1584	1616	1656	1731	1829	1889	2091	2201	2306

COM Yardage: 2.5 COL Footage: 45



Y	11 11

Π

Childress II

2526

Features top stitching tailoring. Tight seat and back. *Please Note:* Large prints and striped fabric patterns may become distorted due to the nature of the design. Carpet casters included.

Designer: Wes Byrd

Specify:	W	D	Н	AH	AW	SH	SD	
	27"	28"	30"			18"	18"	_

25261 - Pull Up

1													
												VICENZA	
	COM	COL	А	В	С	D	Е	F	G	Н	I	LEATHER	
	1417	1559	1567	1616	1665	1725	1837	1984	2074	2377	2542	2709	
-, ;;													

COM Yardage: 3.75 COL Footage: 68

Dillon

720


Stacks (4) height. Built with a solid maple frame. Bent plywood back construction follows curve of legs. Plain sliced maple veneer standard on wood back.

Designer: Andrew Gower	7201 22" W						
	7202 22" W						
Specify: Finish on maple frame	7203 25" W	D	Н	AH	AW	SH	SD
	7204 25" W	24"	36"	26.5"		18.5"	

7201 - Pull Up w/ Wood Back & Upholstered Seat

//	COM	COL	А	В	С	D	Е	F	G	н	I	VICENZA LEATHER	
	1485	1633	1515	1525	1534	1546	1569	1598	1616	1677		1751 ardage: 0.75	
											COLFO	ootage: 14	

7202 - Pull Up w/ Upholstered Seat & Back



_	СОМ	COL	A	В	С	D	Е	F	G	н	I	VICENZA LEATHER
	1319	1451	1359	1372	1385	1401	1431	1470	1494	1575	1619	1661
											COM Ya	ardage: 1
											COL Fo	ootage: 18

7203 - Pull Up w/ Arms - Wood Back & Upholstered Seat

4	СОМ	COL	A	В	С	D	Е	F	G	Н	Ι	VICENZA LEATHER
	1691	1860	1721	1731	1741	1753	1775	1804	1822	1883	1916 COM Ya	1957 ardage: 0.75
											COL Fo	ootage: 14

7204 - Pull Up w/ Arms - Upholstered Seat & Back

	COM	COL	A	В	С	D	E	F	G	Н	Ι	VICENZA LEATHER
	1541	1695	1581	1594	1607	1623	1653	1692	1716	1797	1841 COM Ya	1883 ardage: 1

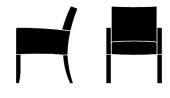
Evans

Coordinates with Evans lounge, barstool, bench and table series. Solid maple wood frame. Bolt on arms (except for 7951C)

Designer: Andrew Gower

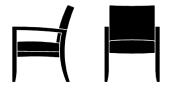
Specify: Finish on maple frame	W	D	н	AH	AW	SH	SD
	23.5"	25.5"	33.5"	26"		18"	18"

7631 - Pull Up w/ Closed Arm



VICENZA F LEATHER COM COL В С D Е G Н А Т 1417 1559 1517 1550 1582 1622 1697 1855 1795 2057 2167 2272 COM Yardage: 2.5 COL Footage: 45

7652 - Pull Up w/ Open Arms



COL	A	В	С	D	E	F	G	н	I	VICENZA LEATHER
1649	1559	1578	1598	1622	1667	1725	1761	1883	1949	2012
										vrdago: 1.5
										ootage: 27
										1649 1559 1578 1598 1622 1667 1725 1761 1883 1949 COM Ya

7632C - Pull Up w/ Open Arms on Casters

СОМ	COL	A	В	С	D	Е	F	G	Н	I	VICENZA LEATHER
1653	1818	1713	1732	1752	1776	1821	1879	1915	2037	2103	2166

COM Yardage: 1.5 COL Footage: 27

French Club

741

Coordinates with French Club lounge, barstool and table series. Tapered turned front legs, tight seat with tight back.

Designer: Andrew Gower

Specify: Finish on maple frame	W	D	Н	AH	AW	SH	SD
	26"	27.5	" 32"			18"	17.5"

7411 - Pull Up

	СОМ	COL	A	В	С	D	E	F	G	н	I	VICENZA LEATHER
	1892	2082	2022	2065	2107	2159	2256	2383	2461	2724	2867	3013
											COM Ya	ardage: 3.25
											COL Fo	ootage: 59
7412 - Dining Chair												
/	СОМ	COL	A	в	С	D	E	F	G	н	I	VICENZA LEATHER
	1393	1532	1453	1473	1492	1516	1561	1620	1656	1777	1843	1906
											COM Ya	ardage: 1.5

COM Yardage: 1.5

COL Footage: 27

19" W, 22" D, 35" H, 19" SH, 17.5" SD

Meridian

4070

VICENZA

Coordinates with Meridian barstools and bar height table. Brushed stainless steel foot rails offer exceptional wear resistance. Field replaceable upholstered seat and back (except on 40709).

Designer: C|A Design

Specify: Finish on maple frame	Pull Up 21" W	D	Н	AH	AW	SH	SD
	Pull Up w/ Arms 23.5" W					18"	

40708 - Pull Up

40709 - Pull Up w/ Arms

	(d	
1 1		

COM	COL	А	В	С	D	Е	F	G	Н	I	LEATHER
1367	1503	1447	1473	1499	1531	1591	1669	1717	1879	1967	2051
										COM Ya	ardage: 2
										COL Fo	ootage: 36

											VICENZA
COM	COL	А	В	С	D	Е	F	G	Н	I	LEATHER
1534	1688	1644	1680	1716	1760	1842	1949	2015	2238	2359	2484

COM Yardage: 2.75

COL Footage: 50

Monterey

711

Coordinates with Monterey lounge series. Modernized club arm with waterfall tight seat with tight back. Luggage stitching detail on arm pad and back.

Designer: Andrew Gower

Specify: Finish on maple frame	W	D	Н	AH	AW	SH	SD
	27"	25.5"	33.5"	25"	3"	18.5'	'

7111 - Pull Up

	СОМ	COL	A	В	С	D	Е	F	G	Н	Ι	VICENZA LEATHER	
	1842	2026	1972	2014	2056	2108	2206	2332	2410	2674	2817	2963	
											COMV	ordogo: 2.25	

COM Yardage: 3.25 COL Footage: 59

Navarro

Brushed stainless steel side rails. Waterfall seat with solid hard wood maple frame.

Designer: C|A Design

W D H AH AW SH SD

40108 - Pull Up

СОМ	COL	A	в	С	D	E	F	G	Н	I	VICENZA LEATHER
1209	1330	1269	1289	1308	1332	1377	1436	1472	1593	1659	1722
											ardage: 1.5 ootage: 27

Specify: Finish on maple frame

Contact customer service for other options and specialty pricing.

Soma

693

SD

Coordinates with Soma lounge, armless tablet, bench and table series. Bolt on arms with tight seat and tight back. "Stardust" powder coated 1" steel legs.

Designer: Andrew Gower W D H AH Specify: 25" 25" 31" 24"

6931 - Pull Up

 СОМ	COL	A	В	С	D	E	F	G	Н	I	VICENZA LEATHER
1926	2119	2096	2151	2207	2275	2402	2568	2670	3014	3201 COM Ya	3389 ardage: 4.25

COL Footage: 77

SH

17"

AW

3"

VA

8050

Solid maple wood frame, inset upholstered back with upholstered seat, available in a plus size as well as arms.

Designer: C A Design							
	Pull Up 19" W						
Specify:	Pull Up - PS 23" W	D	Н	AH	AW	SH	SD
	Pull Up w/ Arms 23" W	22"	35.5	"		19.5'	

80508- Pull Up

=	
-1	

СОМ	COL	A	В	С	D	E	F	G	Н	I	VICENZA LEATHER
1163	1279	1203	1216	1229	1245	1275	1314	1338	1419	1463	1505
										COM Ya	ardage: 1
										COL Fo	ootage: 18

80508-PS - Pull Up - Plus Sized

											VICENZA
COM	COL	Α	В	С	D	Е	F	G	Н	I	LEATHER
1356	1492	1396	1409	1422	1438	1468	1507	1531	1612	1656	1698

COM Yardage: 1 COL Footage: 18

												VICENZA
_	COM	COL	Α	В	С	D	Е	F	G	Н	I	LEATHER
	1342	1476	1382	1395	1408	1424	1454	1493	1517	1598	1642	1684



COL Footage: 18

80509 - Pull Up w/ Arms



Westin						8	300
Solid maple wood frame with upholstered seat							
Designer: Andrew Gower							
Specify: Finish on maple frame	W	D	Н	AH	AW	SH	SD
	19"	22"	35.5	5"		19.5	

8001 - Pull Up

ОМ	COL	Α	В	С	D	Е	F	G	Н	Ι	VICENZA
396	1536	1426	1436	1446	1458	1480	1510	1528	1588		1662 ardage: 0.75 potage: 14

Z												8	810
Coordinates with Z lounge series.	Waterfa	all seat	with s	olid ma	aple w	ood fra	me.						
Designer: C A Design													
Specify: Finish on maple frame Contact customer service for slipcover opti	ons		Pull			23" W 26" W		D 23.5"	H 33"	AH 25.5"	AW	SH 19"	SD
	0110		1 di	op II,	7 (1110	20 11		20.0	00	20.0		10	
8101 - Pull Up													
	COM	COL	А	В	С	D	E	F	G	Н	I		ENZA THER
	1473	1620	1553	1579	1605	1637	1697	1775	1823	1985	2073	2	157
												ardage:	
											COL F	ootage:	: 36
8102 - Pull Up w/ Arms													
	COM	COL	А	В	С	D	E	F	G	н	Ι		ENZA THER
elai \ iiii /	1883	2072	1963	1989	2015	2047	2107	2185	2233	2395	2483	2	567
												ardage:	
											COL F	ootage	: 36
8103 - Low Easy													
	СОМ	COL	A	В	С	D	Е	F	G	н	I		ENZA THER
	1794	1973	1874	1900	1926	1958	2018	2096	2144	2306	2394	24	478
/ \ <i>//</i> \											COM Y	ardage:	: 2
	23.75	" W, 2′	1.75" C), 25" I	H, 13.5	5" SH					COL F	ootage	: 36

Barstools

Austin

4090

Coordinates with Austin lounge, pull up and table series. Brushed stainless steel foot rails offer wear resistance. Curved maple top back rail echoes solid hardwood frame

Designer: C|A Design

Specify: Finish on maple frame	W	D	Н	AH	AW	SH	SD
	17.25'	21.25	' 44"			30"	

40907 - Barstool

A	СОМ	COL	A	В	С	D	E	F	G	н	I	VICENZA LEATHER
	1460	1606	1520	1539	1559	1583	1628	1686	1722	1844	1910	1973
$\left - \right $												ardage: 1.5 botage: 27

Benton

4020

Front stretcher has charcoal kickplate. Solid hardwood maple frame.

Designer: C|A Design

Specify: Finish on maple frame	W	D	Н	AH	AW	SH	SD
Yardage for 2 or more Benton Barstools is .5 yard per chair, or 9 sqft.	17.5'	21.5	44"			30"	

40207 - Barstool

1	СОМ	COL	А	В	С	D	Е	F	G	Н	I	VICENZA LEATHER
	1279	1407	1309	1318	1328	1340	1363	1392	1410	1471	1504	1545
												ardage: 0.75
											COL Fo	ootage: 14

Clairmont

4060

Coordinates with Clairmont lounge series. Brushed stainless steel foot rails offer wear resistance. Waterfall seat with solid hard wood maple frame.

Designer: Andrew Gower

	Barstool 18" W						
Specify: Finish for maple legs (and arms for 40617)	w/ Arms 22" W	D	Н	AH	AW	SH	SD
	w/ Upholstered Arms 22" W	23"	43"			30"	16.75"

40607 - Barstool



СОМ	COL	A	В	С	D	Е	F	G	Н	Ι	VICENZA LEATHER
1320	1452	1380	1400	1419	1443	1488	1547	1583	1704	1770	1833
										COM Ya	ardage: 1.5

COL Footage: 27

40617 - Barstool w/ Arms



СОМ	COL	А	В	С	D	E	F	G	н	I	VICENZA LEATHER
1478	1626	1538	1558	1577	1601	1646	1705	1741	1862	1928	1991
										COM Ya	ardage: 1.5
37" A	Н									COL Fo	ootage: 27

40626 - Barstool w/ Upholstered Arms

СОМ	COL	A	В	С	D	E	F	G	н	I	VICENZA LEATHER
1423	1565	1503	1529	1555	1587	1647	1725	1773	1935	2023	2107
36" Al	н										ardage: 2 ootage: 36

Dillon

4030

Coordinates with Dillon pull up series. Brushed stainless steel foot rails offer exceptional wear resistance. Solid maple frame with plain sliced maple bent plywood back that follows the curve of the legs. Upholstered seat.

Designer: Andrew Gower

Specify: Finish on maple frame.	W	D	Н	AH	AW	SH	SD
Back available in quarter cut curly maple veneer.	17.5'	' 22"	43"			30"	

40307 - Barstool

СОМ	COL	A	В	С	D	E	F	G	Н	I	VICENZA LEATHER
1460	1606	1490	1500	1509	1521	1544	1573	1591	1652		1726 Irdage: 0.75 Dotage: 14

Evans

4050

Coordinates with Evans lounge, pull up, and table series. Front stretcher has standard charcoal kickplate. Solid hardwood maple frame.

Designer: Andrew Gower

Specify: Finish on maple frame.	W	D	Н	AH	AW	SH	SD
	18"	21.5'	' 44"			30"	17"

40507 - Barstool

СОМ	COL	A	В	С	D	E	F	G	Н	I	VICENZA LEATHER
1359	1495	1409	1426	1442	1462	1499	1548	1578	1679	1734	1796
											ardage: 1.25 potage: 23

French Club

4040 & 4041

Coordinates with French Club lounge, pull up and table series. Turned front tapered legs with solid hardwood maple frame.

Designer: Andrew Gower

Specify: Finish for maple legs (and wood frame back for 40417)	W	D	н	AH	AW	SH	SD
	19"	22"	43"			31"	

40407 - Barstool

/	СОМ	COL	A	В	С	D	Е	F	G	н	I	VICENZA LEATHER
	1647	1811	1707	1726	1746	1770	1815	1873	1909	2031	2097	2160
												ardage: 1.5 potage: 27
40417 - Barstool w/ Arms												
	СОМ	COL	А	В	С	D	E	F	G	Н	I	VICENZA LEATHER

<u> </u>	

											VICENZA	
COM	COL	А	В	С	D	Е	F	G	Н	Ι	LEATHER	
1844	2028	1894	1910	1926	1946	1984	2032	2062	2164	2219	2281	

COM Yardage: 1.25

COL Footage: 23

Iredale

4080

Front stretcher has standard charcoal kickplate. Laminated curved back joins to a solid maple frame.

Designer: C|A Design

Specify: Finish on maple frame.	W	D	Н	AH	AW	SH	SD
	18"	19.5	' 43"			30"	16.5"

40807 - Barstool

	СОМ	COL	A	В	С	D	Е	F	G	Н	I	VICENZA LEATHER
	1288	1417	1318	1328	1338	1350	1372	1402	1420	1480	1513	1554
											COM Ya	ardage: 0.75
											COL Fo	ootage: 14

Meridian

Coordinates with Meridian bar height table and pull up chairs. Brushed stainless steel foot rails offer exceptional wear resistance. Field replaceable upholstered seat and back.

Designer: C|A Design

Specify: Finish on maple frame.	W	D	Н	AH	AW	SH	SD
	18"	22"	43.7	5"		30"	

40705 - Barstool

	COM 1394	COL 1534	A 1444	B 1460	C 1477	D 1497	E 1534	F 1583	G 1613	H 1714	l 1769	VICENZA LEATHER 1831
												ardage: 1.25 potage: 23
40706 - Barstool												
	СОМ	COL	A	В	С	D	E	F	G	н	Ι	VICENZA LEATHER
	1465	1611	1515	1531	1547	1567	1605	1654	1684	1785	1840	1902
												ardage: 1.25
											COL Fo	ootage: 23
40707 - Barstool												
	СОМ	COL	А	В	С	D	E	F	G	Н	Ι	VICENZA LEATHER
	1394	1534	1444	1460	1477	1497	1534	1583	1613	1714	1769	1831

COM Yardage: 1.25 COL Footage: 23



\square

Navarro

QS 4010

Brushed stainless steel foot rails offer exceptional wear resistance. Waterfall seat with solid hard wood maple frame

Designer: C|A Design

Specify: Finish on maple frame	W	D	н	AH	AW	SH	SD
Contact customer service for other options and specialty pricing.	18"					30"	

40105 - Counter Height Barstool

	СОМ	COL	A	В	С	D	Е	F	G	н	I	VICENZA LEATHER
	1320	1452	1380	1400	1419	1443	1488	1547	1583	1704	1770	1833
											COM Ya	ardage: 1.5
	23" D,	40" H	, 25" S	Η							COL F	ootage: 27
40106 - Backless Stool												
	СОМ	COL	A	в	С	D	E	F	G	н	I	VICENZA LEATHER
	1197	1317	1237	1250	1263	1279	1309	1348	1372	1453	1497	1539
											COMV	ardage: 1
1 1	18" W	, 30" ⊦	ł									ootage: 18
												-
40107 - Barstool												
	СОМ	COL	А	В	С	D	E	F	G	Н	I	VICENZA LEATHER
	1320	1452	1380	1400	1419	1443	1488	1547	1583	1704	1770	1833
											COM Ya	ardage: 1.5

COL Footage: 27

23" D, 43" H, 30" SH

VA						80)51
Designer: C A Design							
Specify:	W 23"	D 22"	н	AH	AW	SH	SD
80516 - Counter Height Barstool w/ Arms							ENZA

/		COM	COL	А	В	С	D	Е	F	G	н	I	
<u>]'==='</u> [1473	1621	1513	1526	1539	1555	1585	1624	1648	1729	1773	1815
												COM Ya	ardage: 1
1 1	1 1	39.75'	' H, 25	" SH								COL Fo	ootage: 18
80517 - Barston	ol w/ Arms	СОМ	COL	A	В	С	D	Е	F	G	н	I	VICENZA LEATHER
-TŰ	Ţ IIII 7	1499	1648	1539	1552	1565	1581	1611	1650	1674	1755	1799	1841
		45.75'	' H, 30	" SH									ardage: 1 botage: 18



Benches

Erik

340

Coordinates with Erik tables. Plain sliced maple veneered body with brushed aluminum reveals. Boxed sewn upholstered seat standard with optional 2 cm granite top.

Designer: Erik Travis

	Single 21" W					
Specify: Finish for exposed maple base	Double 42" W	D	Н	AH	AW	SH
For optional Absolute granite 2CM tops, add \$533 LIST each.	Triple 63" W	21"	18"			

3401 - Single

	СОМ	COL	A	В	С	D	E	F	G	Н	Ι	VICENZA LEATHER
	1487	1635	1517	1526	1536	1548	1571	1600	1618	1679	1712	1753
											COM Ya	ardage: 0.75
											COL Fo	ootage: 14
3402 - Double												
	СОМ	COL	А	В	С	D	E	F	G	н	I	VICENZA LEATHER
	2309	2540	2369	2389	2408	2432	2477	2536	2572	2693	2759	2822
											COM Ya	ardage: 1.5
											COL Fo	ootage: 27
3403 - Triple												
	СОМ	COL	A	В	С	D	E	F	G	н	Ι	VICENZA LEATHER
	2694	2964	2784	2814	2843	2879	2946	3034	3088	3270	3369	3473

COM Yardage: 2.25

Evans

310

Coordinates with Evans lounge, pull up, barstool and table series. Seat floats above upholstered base with tapered maple legs.

Designer: Andrew Gower						
	Single 21" W					
Specify: Finish for maple legs	Double 42" W	D	Н	AH	AW	SH
	Triple 63" W	21"	18"			

3101 - Single

	СОМ	COL	A	В	С	D	E	F	G	н	Ι	VICENZA LEATHER
	1250	1375	1340	1369	1398	1434	1502	1590	1644	1826	1925	2029
											COM Ya	rdage: 2.25
											COL Fo	ootage: 41
3102 - Double												
	СОМ	COL	A	В	С	D	E	F	G	н	Ι	VICENZA LEATHER
	1514	1666	1654	1700	1745	1801	1906	2043	2127	2410	2564	2711
, ,											COM Ya	rdage: 3.5
											COL Fo	ootage: 63
3103 - Triple												
		COL	A	В	С	D	E	F	G	Н	I	VICENZA LEATHER
		2190	2181	2243	2304	2380	2523	2708	2822	3207	3416	3625

COM Yardage: 4.75 COL Footage: 86

Java												330
Coordinates with Java lounge and	table se	eries. L	₋egs ai	re "Sta	rdust"	powde	er coate	ed ste	el. We	lt cord	at top	defines seat
Designer: Andrew Gower												
Specify:						Single Double Triple			D 23.5"	H 18.5"	AH	AW SH
3301 - Single												VICENZA
U W	COM 1490	COL 1639	A 1570	B 1596	C 1622	D 1654	E 1714	F 1792	G 1840	<u>Н</u> 2002		LEATHER 2174 ardage: 2 ootage: 36
3302 - Double	COM	COL	٨	В	С	D	F	F	G	н	I	VICENZA LEATHER
	COM 1749	1924	A 1869	в 1908	1947	1995	E 2085	F 2202	2274		2649	2775
												ardage: 3 ootage: 54
3303 - Triple												
	COM 2086	COL 2294	A 2266	В 2324	C 2383	D 2455	E 2590	F 2765	G 2873	H 3238	l 3436	VICENZA LEATHER 3625
r 3												ardage: 4.5

Soma

Coordinates with Soma lounge, armless tablet, pull up and table series. Standard Soma legs are 1-1/2" aluminum tubing. Soma benches feature bolt together construction with a tailored seat quartered, tuffed and luggage stitched, anchored by a single centered (1) inch button.

Designer: Andrew Gower

	Single 24" W					
Specify: Finish for exposed maple base (WB)	Double 48" W	D	Н	AH	AW	SH
	Triple 72" W	24"	18"			

6911 - Single

	СОМ	COL	A	в	С	D	E	F	G	н	Ι	VICENZA LEATHER
	1557	1713	1587	1597	1607	1619	1641	1671	1689	1749	1782	1843
	Tota	I COM:	2.25		Тор	COM Y	ardage:	1.5		Bottom	COM Ya	ardage: 0.75
	Tota	al COL:	41		Тор	OCL F	ootage:	27		Botton	n COL Fo	ootage: 14
6912 - Double												
	СОМ	COL	A	В	С	D	E	F	G	н	Ι	VICENZA LEATHER
	1944	2138	2004	2023	2043	2067	2112	2170	2206	2328	2394	2867
	Tota	I COM:	4.5		Тор	COM Y	ardage:	3		Bottom	COM Ya	ardage: 1.5
	Tota	al COL:	81		Тор	OCL F	ootage:	54		Botton	n COL Fo	ootage: 27
6913 - Triple												

	1	COL	A	В	С	D	E	F	G	Н	I	VICENZA LEATHER
/ 1	2	3028	2842	2872	2901	2937	3004	3092	3146	3328	3427	4386
	Tota	al COM:	6.75		Тор	COM Y	ardage:	4.5		Bottom	COM Ya	ardage: 2.25
	Tot	al COL:	122		Тор	OCL F	ootage:	81		Bottom	OCL Fo	ootage: 41

6914 - Single - WB												
	СОМ	COL	A	В	С	D	E	F	G	н	I	VICENZA LEATHER
	1701	1871	1761	1780	1800	1824	1869	1927	1963	2085	2151	2214
											COM Ya	ardage: 1.5

Soma

Coordinates with Soma lounge, armless tablet, pull up and table series. Standard Soma legs are 1-1/2" aluminum tubing. Soma benches feature bolt together construction with a tailored seat quartered, tuffed and luggage stitched, anchored by a single centered (1) inch button.

Designer: Andrew Gower

-	Single 24" W					
Specify:	Double 48" W	D	Н	AH	AW	SH
	Triple 72" W	24"	18"			

6915 - Double - WB

	СОМ	COL	A	В	С	D	Е	F	G	н	Ι	VICENZA LEATHER
	2123	2335	2243	2282	2321	2369	2459	2576	2648	2891	3023	3149
												ardage: 3 ootage: 54
6916 - Triple - WB												
	СОМ	COL	А	В	С	D	Е	F	G	н	I	VICENZA LEATHER
	3007	3308	3187	3245	3304	3376	3511	3686	3794	4159	4357	4546

COM Yardage: 4.5

Tuxi

Coordinates with Tuxi lounge and table series. Tapered aluminum legs match aluminum reveal between seat top and upholstered body.

Designer: Andrew Gower						
	Single 21" W					
Specify:	Double 42" W	D	Н	AH	AW	SH
	Triple 63" W	24"	18"			

3201 - Single

_	СОМ	COL	A	В	С	D	Е	F	G	н	Ι	VICENZA LEATHER
T T	1496	1646	1576	1602	1628	1660	1720	1798	1846	2008	2096	2180
											COM Ya	ardage: 2
											COL Fo	ootage: 36
3202 - Double												
	СОМ	COL	A	В	С	D	E	F	G	н	Ι	VICENZA LEATHER
I I	1792	1972	1932	1978	2023	2079	2184	2321	2405	2688	2842	2989
											COM Ya	ardage: 3.5
											COL Fo	ootage: 63
3203 - Triple												
	СОМ	COL	A	В	С	D	Е	F	G	н	Ι	VICENZA LEATHER
I I	2094	2303	2274	2332	2391	2463	2598	2773	2881	3246	3444	3633

COM Yardage: 4.5

Ventura

360

Coordinates with Ventura lounge series. Veneered wood ends on top of a 1 1/2" square tubing steel base with a "Stardust" powder coat. Boxed upholstered arms and seat.

Designer: Andrew Gower						
	Single 36" W					
Specify: 1 Additional yd for (2) bolsters	Double 60" W	D	Н	AH	AW	SH
(1) set bolsters - add \$250 LIST	Triple 84" W	24"	25"			19"

3601 - Single

	СОМ	COL	A	В	С	D	Е	F	G	н	Ι	VICENZA
	2068	2275	2168	2200	2233	2273	2348	2445	2505	2708	2818	2923
											COM Ya	ardage: 2.5
											COL Fo	ootage: 45
3602 - Double												
	СОМ	COL	A	в	С	D	E	F	G	н	Ι	VICENZA LEATHER
	2796	3075	2956	3008	3060	3124	3244	3400	3496	3820	3996	4164
											COM Ya	ardage: 4
											COL Fo	ootage: 72
3603 - Triple												
	СОМ	COL	A	В	С	D	E	F	G	н	Ι	VICENZA LEATHER
	3400	3740	3620	3691	3763	3851	4016	4230	4362	4808	5050	5281
											00 1 11	

COM Yardage: 5.5



Booths & Banquettes

Booths & Banquettes

The Booths and Banquette Collection by Charles Alan showcases a sophisticated aesthetic that is contemporary to traditional, and everything in between. The collection provides for unlimited flexibility of seating and table configurations.

Standard booths are available single and double, with a 3 1/2 inch high laminate base with a 1 inch recessed toe kick. The seats have prominent crowning. The plain or channel backs have lumbar support.

Specialty booths, banquettes and lounge products are custom manufactured to meet your exact space and style requirements for restaurants, cafeterias, casinos, lobbies, reception areas, student centers, libraries, airports, etc.

Options include:

Backs: plain, channel, tufted, wood tops, wood end caps, varying heights

Bases: wood, laminate, brushed stainless steel, tapered legs in wood or brushed aluminum, and brushed stainless steel square legs, or without a base

Configurations: straight, curved, inside or outside back, serpentine, wedge and corner, available power options, privacy screens, counters and tablets

Please visit our website at www.charlesalaninc.com to view the Booths and Banquettes Collection

Booths & Banquettes

Both series are available in single and double booths with a standard 3 1/2" high laminate base with a 1" recessed toe kick. Seats have prominent crowning to eliminate puddling. Backs have lumbar support.

Designer: C|A Design

Specify: Templates are required for critical fit with building architecture	W	D	Н	AH	AW	SH	
	60"		36"			18"	

7000 - Plain Back, Single Booth

СОМ	COL	А	В	С	D	Е	F	G	Н	I	VICENZA LEATHER
2482	2730	2642	2694	2746	2810	2930	3086	3182	3506	3682	3850
 24" D											ardage: 4 botage: 72

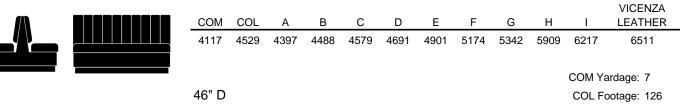
7002 - Plain Back, Double Booth

N	СОМ	COL	A	В	С	D	Е	F	G	Н	Ι	VICENZA LEATHER
	3568	3925	3808	3886	3964	4060	4240	4474	4618	5104	5368	5620
											COM Ya	ardage: 6
	46" D										COL Fo	ootage: 108

7003 - Channel Back, Single Booth

СОМ	COL	A	В	С	D	Е	F	G	н	Ι	VICENZA LEATHER
2799	3079	2979	3038	3096	3168	3303	3479	3587	3951	4149	4338
 24" D											ardage: 4.5 potage: 81

7004 - Channel Back, Double Booth



Tables

Austin

40911

40913

40915

Coordinates with Austin lounge, pull up and barstool series. 4 1/2" thick top with beaded bottom edge and inset tapered legs.

Designer: C|A Design

Specify: Top option

A De	esign			А	Venee	r						
				В	Wilsonart Standard Black Laminate							
tion and	wood fi	nish on maple.		С	Wilson	art Sta	ndard L	.amina	ate			
				D	(2cm) /	Absolu	te Black	Gran	ite To	р		
W	D	Н		А	В	С	D					
42"	18"	18"	Ellipse	2026	2296	2601	4198					
W	D	Н		А	В	С	D					
28"	28"	22"	Ellipse	1945	2204	2497	NA					
W	D	Н		А	В	С	D					
48"	24"	18"	Ellipse	2316	2624	2973	NA					



Belmont

Designer:	C A De	esign			А	Venee	r						
					B Wilsonart Standard Black Laminate								
Specify: Top	option and	l wood fi	inish on ma	aple.	C Wilsonart Standard Laminate								
					D	(2cm)	Absolut	e Blac	k Granite Top				
	W	D	н		А	В	С	D					
66802	24"	24"	21"	Square	1888	1946	2005	NA	-				
	W	D	Н		А	В	С	D	_				
66804	24"		18"	Round	2297	2352	2409	NA					
	W	D	н		Α	В	С	D					
66812	48"	18"	29"	Half Round Console Table	3325	3390	3459	NA					

Classic

Classic tables are made from solid hardwood with a veneered inset top surrounded by bead molded apron rails and tapered legs. Veneer exterior finishes are maple.

А

В

Veneer

Wilsonart Standard Black Laminate

C Wilsonart Standard Laminate

Designer: Wes Byrd

Specify: Top option and wood finish on maple.

					D	(2cm)	Absolut	te Black	k Granite Inset Top
	W	D	Н		A	В	С	D	
65021	21"	21"	16"	Round	1326	1365	1406	1876	
	W	D	н		А	В	С	D	
65022	48"	24"	16"	Rectangular	1547	1593	1639	2599	
	W	D	н		А	В	С	D	
65023	24"	24"	21"	Square	1271	1308	1347	2003	
	W	D	н		А	В	С	D	
65024	28"	28"	21"	Square	1441	1484	1528	2274	
	W	D	Н		А	В	С	D	
65025	30"	30"	21"	Round	2046	2108	2169	2615	
	W	D	Н		А	В	С	D	
65026	21"	21"	25"	Round	1476	1521	1564	2022	
	W	D	Н		А	В	С	D	
65027	54"	18"	29"	Rectangular	2112	2175	2239	2996	



Cole

Coordinates with Cole lounge series. 2" hardwood banded top rests on legs that flare on bottom with inset. 1" fixed shelf floats off floor.

A Veneer

Designer: A	Andrew Gower
-------------	--------------

Spec

pecify: Top o	option and	l wood fi	inish on maple.		B C D	Wilsor	art Sta	ndard L	Black Laminate .aminate < Granite Top
58001	W 24"	D 18"	H 22"	Rectangular	A 1578	B 1626	C 1673	D 2700	
58002	W 22"	D 22"	H 22"	Square	A 1589	B 1636	C 1684	D 2711	
58003	W 42"	D 22"	H 17"	Rectangular	A 1854	B 1909	C 1965	D 4041	
58004	W 36"	D 36"	H 17"	Square	A 1984	B 2043	C 2103	D 5082	



Erik

6625

Coordinates with Erik bench and pedestal series. A tapered cube, drum or ellipse, the Erik is wrapped with matched plain sliced maple veneer suspended between recessed brushed aluminum elements and is covered by a 3cm Absolute Black Granite top.

esigner:	Erik T	ravis			А	Venee	r		
					В				lack Laminate
pecify: Top					С				aminate
ommets, Pow	er, Comm	unicatio	ns, Fineline™	Greenline Veneers - CALL	D	(3cm)	Absolu	te Black	Granite Top
	W	D	н		А	В	С	D	
66250	24"	24"	20"	Round	2351	2421	2492	3807	
	W	D	Н		А	В	С	D	
66251	18"	18"	20"	Round	2022	2082	2144	2646	
	W	D	Н		А	В	С	D	
66251S	18"	18"	21.5"	Round	2246	2313	2380	2953	
	W	D	Н		А	В	С	D	
66252	30"	30"	20"	Square	2957	3045	3135	5153	
	W	D	н		A	В	С	D	
66253	30"	30"	24"	Square	3184	3279	3375	5364	
	W	D	н		А	В	С	D	
66254	36"	36"	16"	Square	2945	3033	3121	6200	
	W	D	н		А	В	С	D	
66256	22"	22"	20"	Round	2190	2256	2321	3621	
	W	D	н		A	В	С	D	
66257	28"	18"	16"	Ellipse	2254	2321	2390	3975	
	W	D	Н		A	В	С	D	
66258	28"	18"	20"	Ellipse	2597	2675	2752	4460	
	W	D	Н		Α	В	С	D	
66259	36"	18"	20"	Ellipse	3062	3154	3245	4925	

Erik Pedestal

Coordinates with Erik bench and table series. A tapered cube is wrapped with matched plain sliced maple veneer suspended between recessed brushed aluminum elements and is covered by a 2cm Absolute Black Granite top. Brushed Aluminum X base maximizes the foot print for stability

Designer:	Erik T	ravis			А	Venee	r					
					В	Wilsor	÷					
Specify: Top	option and	l wood fi	nish on ma	ple.	C Wilsonart Standard Laminate							
Grommets, Pow	™ Greenline Veneers - CALL	D	(2cm)	Absolu	te Black	k Granite Top						
											_	
	W	D	Н		А	В	С	D				
66260	14"	14"	30"	Square	2563	2400	2469	2668				
	W	D	н		А	В	С	D				
66261	15"	15"	36"	Square	2566	2643	2720	2935				
	W	D	Н		A	В	С	D				
66262	16"	16"	42"	Square	2833	2918	3003	3280				



Evans

Coordinates with Evans lounge, pull up, barstool and bench series. Miter folded top above legs with X brace stretchers.

А

В

Veneer

Wilsonart Standard Black Laminate

C Wilsonart Standard Laminate

Designer: Andrew Gower

Specify: Top option and wood finish on maple.

					D	(2cm)	Absolu	te Black	Granite Top
76001	W 18"	D 18"	H 22"	Square	A 1439	B 1482	C 1526	D 2343	
76002	W 24"	D 24"	H 22"	Square	A 1494	B 1538	C 1584	D 3098	
76003	W 48"	D 22"	H 17"	Rectangular	A 1609	B 1658	C 1707	D 5333	
76004	W 36"	D 36"	H 17"	Square	A 1575	B 1622	C 1671	D 4506	



French Club

7400 Coordinates with French Club lounge, pull up, and barstool series. 2" wide reverse beveled hardwood edge entraps veneered top, floating above tapered turned legs.

esigner:	Andre	w Go	wer		А	Venee	r		
					В	Wilsor	hart Sta	ndard E	Black Laminate
pecify: Top	option and	l wood f	inish on m	aple.	С	Wilsor	nart Sta	ndard L	aminate
					D	(2cm)	Absolu	te Black	k Granite Top
	W	D	Н		А	В	С	D	
74001	18"	18"	22"	Round	1624	1673	1722	2437	
	W	D	н		А	В	С	D	
74002	22"	22"	22"	Round	1680	1730	1782	2889	
	W	D	н		A	В	С	D	
74003	28"	18"	22"	Ellipse	1720	1772	1825	2981	
	W	D	н		A	В	С	D	
74004	36"	18"	17"	Ellipse	2229	2526	2861	4618	
	W	D	н		A	В	С	D	
74005	48"	24"	17"	Ellipse	2140	2425	2747	NA	



Gracie

QS 6700

Coordinates with Gracie lounge series. Features veneered top with sculptured solid wood legs that seamlessly join the top. Available in maple veneer over solid hardwood.

Designer:	Andre	w Go	wer		А	Venee	r		
					В	Wilsor	nart Sta	ndard I	Black Laminate
Specify: Top o	ption and	d wood f	inish on maple).	С	Wilsor	nart Sta	ndard l	Laminate
					D	(2cm)	Absolu	te Blac	k Granite Top
	W	D	Н		А	В	С	D	
67001 - QS	18"	18"	21.5"	Round (side table)	2547	2886	3270	NA	-
	W	D	Н		A	В	С	D	_
67002 - QS	42"	18"	16"	Ellipse	2076	2140	2205	NA	
	W	D	н		A	В	С	D	-
67003	24"	24"	22"	Round	2526	2587	2650	NA	
	W	D	н		A	В	С	D	-
67005	26"	26"	26"	Round	3658	3729	3805	NA	
	W	D	Н		A	В	С	D	-
67006	38"	38"	19"	Round	1459	1502	1547	2063	
	W	D	н		A	В	С	D	-
67007	48"	48"	17"	Round	1702	1753	1803	2859	
	W	D	н		Α	В	С	D	-
67008	42"	42"	21.5"	Round	1398	1439	1482	2203	
	W	D	Н		A	В	С	D	-
67009	42"	18"	29"	Half Ellipse	1585	1633	1680	2501	

Java

Coordinates with Java lounge and bench series. The Java 18" DIA table uses an inset glass, let into a 3" wide maple frame. Legs are "Stardust" powder coated and folded to support an aesthetic of lightness where a sense of air flow is desired. Available in maple and any standard finish.


Designer:	Andre	w Go	wer		А	Veneer					
					В	Wilsonart Standard Black Laminate					
Specify: Top	option and	l wood fi	inish on maple.		С	Wilsonart Standard Laminate					
					D	(2cm)	Absolu	te Blac	k Granite Top		
	W	D	Н		А	В	С	D	GLASS		
67501	18"	18"	22"	Round - Glass Inlet	2251	2318	2386	2876	2058		
	W	D	Н		A	В	С	D	_		
67502	52"	22"	16"	Ellipse	1623	1673	1720	2224			
	W	D	н		A	В	С	D	_		
67503	19"	19"	22"	Round Drum	2323	2392	2463	3296			
	W	D	Н		A	В	С	D	-		
67504	18"	18"	22"	Box	1736	1788	1840	2970			



Lonestar

Lonestar tables are made from welded steel arches combined with a 3cm Absolute Black granite top. A "lone star" medallion is affixed to the top of each leg. Matte bronze or silver finish is standard on each steel base. Options include marble or wood tops, other textured finish colors and custom medallions available, contact for special pricing.

Designer: C|A Design А Veneer В Wilsonart Standard Black Laminate С Specify: Top option and wood finish on maple. Wilsonart Standard Laminate Matte bronze or sliver finish on steel base D (3cm) Absolute Black Granite Top W D Н С В D А 18" 18" 66200 18" Round 1748 1800 1852 2982 W D Н В С D А 66201 18" 18" 20" Round 2100 2162 4445 2039 W D Н С А В D 66202 30" 30" 18" Round 2182 2248 2313 5590 W D Н А В С D 36" 36" 29" 66203 Round 2741 2586 2663 4188 W D Н А В С D 66204 48" 24" 16" Ellipse 2224 2291 2358 2910 D W Н А В С D 66205 30" 30" 42" Round - 3 Legs w/o Rail 2470 2544 2618 3248 D W Н А В С D 66207 30" 30" 42" Round - 3 Legs w/ Rail 3253 3350 3448 5668 W D Н В С D A 66208 24" 24" 20" Round 3713 3502 3607 5900



6620

ALAN



Melrose

6690

The veneered round top of the Melrose has a reverse curve hardwood edge supported by sculptured hardwood legs that are reinforced with cross stretchers.

Designer:	Peter	Wood	ding		Α	Venee	r				
A 17					В	Wilsor	Э				
Specify: Top	option and	l wood f	nish on ma	ple.	С	Wilsonart Standard Laminate (2cm) Absolute Black Granite Top					
					D	(2cm)	Absolu	te Black	Granite Top		—
	W	D	Н		А	В	С	D			
66901	24"	24"	27"	Round	3239	3336	3433	6819			
					ī						

Meridian

Coordinates with Meridian pull up and barstool series. Square maple legs transition into tapered legs at floor. Brushed aluminum stainless steel foot rails offer exceptional wear resistance. Standard 3cm black granite with epoxy finished welded aprons.

Designer:	C A D	esign			Α	Venee	r			
Specify: Top	option and	l wood f	nish on ma	ole.	B C				Black Laminate	
					D	(3cm)	Absolu	te Black	Granite Top	
	W	D	н		А	В	С	D		
40717	30"	30"	42"	Round	2409	2481	2553	3983		
					-					

Montauk

Montauk table features reverse tapered concave top edge details with a parquet match veneered top and curved, tapered legs. Available in any standard finish on maple

Designer:	Andre	w Go	wer		А	Venee	r			
					В	Wilsor	art Sta	ndard E	Black Laminate	3
Specify: Wood	d finish on	maple.			С	Wilsor	art Sta	ndard L	aminate	
					D	(3cm)	Absolut	te Black	Granite Top	
	W	D	Н		А	В	С	D		
65271	18"	18"	22.5"	Square	2480	2553	2629	4372		
	W	D	Н		A	В	С	D		
65272	22"	18"	22.5"	Rectangular	2856	2942	3027	4906		
	W	D	Н		A	В	С	D		
65273	22"	22"	22.5"	Square	3368	3470	3570	5417		
	W	D	Н		A	В	С	D		
65274	44"	22"	17"	Rectangular	2819	2640	2716	2935		



Monterey

Designer:	C A De	sign			А	Venee	r		
					В	Wilsor	nart Sta	ndard E	Black Laminate
Specify: top					С	Wilsor	nart Sta	ndard L	aminate
					D	(2cm)	Absolu	te Black	Granite Top
	W	D	н		А	В	С	D	
71001	18"	18"	22"	Round	2822	2907	2992	3228	
	W	D	н		А	в	С	D	
71002	22"	22"	22"	Round	3116	1905	1961	2872	
	W	D	Н		A	В	С	D	
71003	28.5"	18.5"	22"	Ellipse	1583	1630	1679	2578	
	W	D	н		A	В	С	D	
71004	36"	36"	17"	Round	1643	1692	1743	3408	





Newport

Newport tables combine the strength of welded steel and granite in a solid, durable and unique design. Welded, cold formed steel with a black textured epoxy finish is standard on the steel base. Absolute black granite top. CALL for granite, marble and solid wood top options. Other textured finish colors will be priced for custom orders.

Designer:	C A De	esign			А	Venee	r			
					В	Wilsor	nart Sta	ndard E	Black Laminate	
Specify: top					С	Wilsor	hart Sta	ndard L	aminate	
					D	(3cm)	Absolu	te Black	k Granite Top	
	W	D	н		A	В	С	D		
66151	15"	15"	22"	Round	1770	1823	1877	5866		
	W	D	н		А	в	С	D	_	
66152	30"	30"	18"	Round	1733	1785	1839	4957	-	
	W	D	Н		А	В	С	D		
66153	40"	30"	18"	Rectangular	1786	1840	1894	2681		
	W	D	н		А	В	С	D		
66154	54"	30"	18"	Rectangular	1848	1903	1960	3178		









Palladian

Palladian tables are constructed of solid hardwood with a veneered inset top surrounded by a tiered edge band. Available in any standard finish.

А

В

Veneer

Wilsonart Standard Black Laminate

C Wilsonart Standard Laminate

Designer: Wes Byrd

Specify: Top option and wood finish on maple.

			·		D	(2cm)	Absolu	te Black	k Granite Inset Top
65031	W 21"	D 21"	H 16"	Round	A 1892	B 1949	C 2008	D 3279	
65032	W 48"	D 24"	H 16"	Rectangular	A 1931	B 1989	C 2046	D 3726	
65033	W 24"	D 24"	H 21"	Square	A 2261	B 2329	C 2400	D CALL	
65034	W 28"	D 28"	H 21"	Square	A 1777	B 1831	C 1883	D 2664	
65035	W 30"	D 30"	H 21"	Round	A 2630	B 2709	C 2789	D 4690	
65036	W 21"	D 21"	H 25"	Round	A 2077	В 2140	C 2201	D 2423	
65037	W 54"	D 18"	H 29"	Rectangular	A 2357	B 2427	C 2498	D 6491	




6503

Rose

2" mitered hardwood framed top floats above sculpted legs connected with curved wood aprons.

Designer: /	Andre	w Go	wer		А	Vene	er		
					В	Wilso	nart Sta	Indard E	Black Laminate
Specify: Top o	ption and	l wood f	inish on maple		С	Wilso	nart Sta	indard L	aminate
					D	(2cm)	Absolu	te Black	k Granite Top
		_							
	W	D	Н		A	В	С	D	
68001 - QS	18"	18"	22"	Round	322	2 3319	3416	7175	
	W	D	Н		A	В	С	D	
68002	21"	21"	22"	Square	362	8 3737	3846	9565	
	W	D	Н		А	В	С	D	
68003	24"	18"	22"	Rectangular	333	1 3431	3531	8168	
	W	D	Н		А	В	С	D	
68004	42"	22"	17"	Rectangular	331	4 3414	3513	9190	



6800

S

Sarah

5900

Coordinates with Sarah lounge series. Miter folded top rests above sculpted legs with 1" thick shelf let into leg.

Designer:	Andre	w Go	wer		А	Venee	er			
					В	Wilso	nart Sta	Indard E	Black Laminate	
Specify: Top	option and	l wood f	inish on map	ble.	С	Wilso	nart Sta	Indard L	aminate	
					D	(2cm)	Absolu	te Black	Granite Top	
	W	D	Н		А	В	С	D		
59001	18"	18"	21"	Square	NA	NA	NA	NA		
				·						
	W	D	Н		А	В	С	D		
59002	21"	21"	21"	Square	230	2371	2440	NA		
	W	D	Н		А	В	С	D		
59003	28"	18"	22"	Rectangular	1689		1791	2648		
				-						
	W	D	Н		А	В	С	D		
59004	42"	20"	17"	Rectangular	1639	9 1689	1738	2474		
				Ũ						
	W	D	Н		А	В	С	D		
59005	36"	36"	17"	Square	1690) 1741	1792	2307		
								_		
			<u> </u>	j	-1			,	,	

Soma

6900

Coordinates with Soma lounge, armless, pull up and bench series. Soma tops are 1 1/4" thick with a tapered, under beveled edge. Legs are clear anodized aluminum tubing, splayed at 20 degrees and supported by black nylon glides. Standard top is parquet matched veneer with #312 natural maple finish.

Designer: Andrew Gower

Specify: Top option and wood finish on maple

	W	D	Н		А	В	С	D
69001	18"	18"	21"	Round	1725	1776	1829	2342
	W	D	н		A	В	С	D
69002	30"	18"	21"	Ellipse	2472	2546	2620	4772
	W	D	н		A	В	С	D
69003	48"	24"	16"	Ellipse	3444	3547	3651	6810
	W	D	н		A	В	С	D
69004	18"	18"	21"	Square	2265	2333	2400	5208
	W	D	н		А	В	С	D
69005	22"	22"	21"	Square	4006	4125	4246	6172

Stanley Cube

S 6300

Stanley wood squared edge cube tables are constructed of a MDF and plywood substrate on adjustable glides. Standard with plain sliced maple veneer, CALL for specialty woods and pricing.

Designer: (C A De	esign	l		ŀ	1	Venee	r			
					E	3	Wilsor	art Sta	ndard E	Black Laminate	
					C	2	Wilsor	art Sta	ndard L	aminate	
					Γ)	(2cm)	Absolu	te Black	k Granite Top	
	W	D	Н		A	4	В	С	D	_	
63001 - QS	18"	18"	21"	Square	34	21	3523	3626	5587	-	
	W	D	Н		ļ	4	В	С	D		
63002 - QS	24"	24"	16"	Square	18	15	1869	1924	3140		
	W	D	Н			4	В	С	D		
63003	24"	24"	21"	Square	29	24	3011	3099	NA		
	W	D	Н			4	В	С	D		
63004	24"	24"	24"	Square	39	04	4022	4139	4977		
	W	D	Н			4	В	С	D		
63005 - QS	30"	30"	21"	Square	21	62	NA	NA	NA		



Specify: Entire table in laminate or laminate top with wood finish sides. Top option and wood finish on maple Fineline™ Greenline Veneers available, CALL for pricing

Stanley Cylinder

6100

Stanley wood square edge cylinder tables are constructed of a MDF and plywood substrate on adjustable glides. Standard with plain sliced maple veneer, CALL for specialty woods and pricing.

Designer:	C A De	esign				Ą	Venee	r			
					!	В	Wilsor	nart Sta	ndard I	Black Laminate	
					(С	Wilsor	nart Sta	ndard l	Laminate	
						D	(2cm)	Absolu	te Blac	k Granite Top	
	W	D	Н			A	В	С	D	_	
61001	15"	15"	21"	Round	22	283	NA	NA	NA		
	W	D	Н			A	В	С	D	_	
61002	19"	19"	18"	Round	23	335	NA	NA	NA		
	W	D	Н			A	В	С	D	-	
61003	19"	19"	21"	Round	39	974	NA	NA	NA		
	W	D	Н			A	В	С	D	-	
61004	25"	25"	21"	Round	22	297	2365	2434	3074		
	W	D	Н			A	В	С	D	_	
61005	31"	31"	21"	Round	24	61	2536	2610	3823	-	



Specify: Entire table in laminate or laminate top with wood finish sides. Top option and wood finish on maple Fineline™ Greenline Veneers available, CALL for pricing

Stanley Oval

6400

Stanley wood square edge oval tables are constructed of a MDF and plywood substrate on adjustable glides. Standard with plain sliced maple veneer, CALL for specialty woods and pricing.

Designer:	C A De	esign			А	Veneer						
					В	Wilsonart Standard Black Laminate						
					С	Wilsor	nart Sta	ndard L	aminate			
					D	(2cm)	Absolu	te Black	Granite	Тор		
	W	D	н		A	в	С	D				
64001	28"	18"	18"	Ellipse	4056	4176	4301	6525				
	W	D	н		A	В	С	D				
64002	28"	18"	21"	Ellipse	3437	3541	3643	6142				
64002		_		Ellipse								



Specify: Entire table in laminate or laminate top with wood finish sides. Top option and wood finish on maple Fineline™ Greenline Veneers available, CALL for pricing

Tuxi

6710

Coordinates with Tuxi lounge and bench series. 3cm Absolute Black granite top floating above recessed aluminum reveal. Tapered aluminum legs

Designer:	Andre	w Go	wer		А	Venee	r		
					В	Wilsor	nart Sta	ndard B	lack Laminat
Specify: Top	option and	l wood fi	nish on maple.		С	Wilsor	nart Sta	ndard La	aminate
					D	(3cm)	Absolu	te Black	Granite Top
	W	D	Н				0	5	
		-		•	A	В	С	D	
67101	18"	18"	21"	Square	4846	4991	5140	5329	
	W	D	н		А	в	С	D	
67102	24"	18"	21"	Rectangular	4971	5120	5273	8168	
	W	D	Н		А	В	С	D	
67103	22"	22"	21"	Square	5268	5426	5589	9595	
	W	D	Н		А	В	С	D	
67104	48"	20"	16"	Rectangular	5674	5843	6019	11556	
	W	D	Н		А	В	С	D	
67105	36"	36"	16"	Square	1459	1502	1547	2063	





Ventura

6850

Coordinates with Ventura lounge and bench series.

Designer:	Andre	w Go	wer		А	Venee	r		
					В	Wilsor	art Sta	ndard Bla	ack Laminat
pecify:					С	Wilsor	art Sta	ndard La	minate
					D	(2cm)	Absolu	te Black (Granite Top
	W	D	Н		А	В	С	D	
68501	18"	18"	21"	Square	1702	1753	1803	2859	

	-

Healthcare

CHARLES

ALAN

Healthcare Features

Sovereign & Winston Series

The Sovereign and Winston Series successfully integrate form and function into a complete offering of patient chairs, lounge, sleepers, recliners, tables, benches, dining chairs, modular seating, table units, banquettes and custom.

Nubax[®] Option for Patient Chair

Charles Alan is the only Healthcare manufacturer in the United States to incorporate the NuBax patented seating technology in the Sovereign and Winston patient chairs, as an option. The technology encourages optimal seating posture by maintaining the natural curvature of the spine.

NuBax® Technology Provides:

- ✓ Enhanced Comfort
- ✓ Improved Blood Flow
- ✓ Reduced Muscle Fatigue
- ✓ Reduced Lower Back Pain
- ✓ Safer and Improved Occupant Postural Position

The patented NuBax technology is a system utilizing foams of varying shape and density within the base cushion to subtly support and tilt the pelvis, allowing the spine to adopt it's natural "S" shaped lordotic curve.

www.nubax.com

Healthcare Anti-Microbial Finish

All exposed hardwoods of Charles Alan healthcare products are finished with an anti-microbial polyurethane sealer and topcoat, which meet or exceed AWI standard rating for 2 component urethanes and are VOC & HAPS compliant with ASTM documentation upon request.

All upholstered patient chair wood components are sealed with our standard finish to build in an additional moisture resistant barrier. The anti-microbial finish is available on any standard product at a 10% NET up-charge.

Clean Out

Patient chairs, recliners, modular seating, side chairs and dining chairs have a built in clean out feature. A space at the back of the seat that allows dirt and debris to be cleaned out or off for easy care and maintenance.

Modular Frame Construction

The patient chairs are engineered so one may detach the frame from the carcass in the field for easy repair or replacement of covers. Using a cordless drill with Phillips bit, a wratchet with a $\frac{1}{2}$ " socket or wrench and a flat screwdriver, disassembly takes approximately 5 to 10 minutes. Due to the design of the dust cover, it does not have to be removed and is not in the way of dismantling the chair. For optimal strength in wood joinery, the frames are mortise and tenon or blind dovetail construction. The arms are designed to support for safe ingress and egress. The flow of the arms and the hand rest is inviting and friendly.

Back & Seat Replaceable Cover

The patient chairs come standard with replaceable seat covers. Replaceable back covers are available for an up charge of \$50 NET. Both back and seat replaceable covers are available for the modular seating and dining chairs. The seat covers are an up charge of \$50.00 NET COM per unit and the replaceable back cover with an up charge of \$30.00 NET COM. Replacement seat and | or back covers can be quickly installed on product that originally had replaceable covers. Replacement seat and back covers can be installed on products that were not originally ordered with the replaceable cover option, it would require the removal of staples.

Contrasting Seat & Back

Combination upholstery, (more than one upholstery cover on the same unit) is an option on all the Sovereign and Winston Healthcare products. Pricing for this option is the grade price for the highest-grade

upholstery selected. If the upholstery covers are the same grade, or are a COM | COL, a 10% NET up charge is applied to the graded price.

Moisture Barrier

An anti-microbial moisture barrier is available at \$35.00 NET per linear yard on all Charles Alan product. Typical of our moisture barrier process is to double upholster the seat top and in-back with moisture barrier sewn into the fabric construction. While these barriers protect an upholstered core, they do not protect the cover fabric from stain. This barrier should not be used with fabrics that have been previously laminated or have inherent anti-microbial characteristics; i.e. Cryptons[™]. Contact customer service for yardage requirements and scope of application. Moisture barriers do affect the flammability of product and should not be used in areas requiring Cal 133 flame resistance procedures. Please specify specific application requirements.

Foam

All foams are CM (combustion modified) Cal117 in addition to all seat foams being HR (high resilience) HD (high density) from virgin FPF (flexible polyurethane foam). All seats and back foams are covered with a 1oz Cal117 fiber to add crown with the added benefit of being a differential layering material between the cover and foam to ensure the longevity of the upholstered product.

CAL 117 & 133

While Charles Alan makes no claim of flammability of COM(s) or COL(s) all upholstered filling components meet California Bureau of Home Furnishing Technical Bulletin 117 at no up charge and tagged with a law label attached to the dust cover or bottom of each upholstered unit.

Cal 133 Certification

An up charge of \$990 NET per unit in addition to the cost of the unit and any COM(s) | COL(s) is required for each unit to be sent to an independent laboratory for the test burn. If having passed the test an up charge of \$35.00 NET per yard x total yardage per unit covers the cost of double upholstery with a fire barrier sewn with Kevlar[™] thread. Cal 133 Certification is a

full-scale burn test that requires that you test every combination of fabric on every piece to be installed. Please allow six weeks for testing.

Cal 133 Compliance

By ordering product Cal 133 compliant Charles Alan Inc. has not been directed to perform any testing. Our product is built to the known industry standards to reduce the flammability of upholstered product incorporating CM (combustion modified) FPF (flexible polyurethane foams) double upholstery with furniture fire barrier blocking material sewn with Kevlar™ thread. An up charge of \$35.00 NET per yard x total yardage per piece builds in redundant layers of flame resistant technology.

Steel Seat Frame

Welded steel seat frames are used on the Winston benches and Sovereign dining chairs, side chairs and modular seating where added strength is needed.

Custom Capabilities

We at Charles Alan embrace customization and hope to work with the customer to realize most needs. Our in-house design staff can help implement small changes to standard product to conversely complete 3-D digital modeling of customized large scale projects. Please contact customer service to discuss scope of change, or project. Allow 48hrs for customer pricing response after receipt of all specifications, drawings, quantities for economies of scale and any other information deemed of value for pricing purposes at which time we will deliver to you a written quote at no charge. We will work closely to turn a custom quote in the minimal timeframe however material sourcing and availability as well as the nomenclature of specific marbles and granites are but just a few examples of the criteria used to develop thorough and accurate costs. Custom orders require a 50% deposit regardless of customer credit worthiness. The deposit must be in hand before production of shop drawings and release to production. Once custom items have received proper sign off(s) no changes or cancellations will be accepted.

Sovereign

Patient chairs are standard with replaceable seat covers. Both back & seat replaceable covers are available for modular seating & dining chairs.

Designer: Zoose Design, LLC

Patient Chairs

HCSPH - High Back Patient Chair

|--|--|

СОМ	COL	А	В	С	D	E	F	G	Н	I	VICENZA LEATHER
1651	1816	1771	1810	1849	1897	1987	2104	2176	2419	2551	2677
W	D	Н	АН	AW	SD	SH				COM Ya	ardage: 3
25.75"	29"	41"	24"	2.25"	20.5"	18"					potage: 54

HCSPH-N - High Back Patient Chair w/ NuBax™



	СОМ	COL	A	В	С	D	Е	F	G	Н	I	VICENZA LEATHER
	1794	1974	1914	1953	1992	2040	2130	2247	2319	2562	2694	2820
эх	W	D	Н	AH	AW	SD	SH				COM Ya	ardage: 3
27	26.25"	29"	41"	24"	1.75"	20.5"	18"				COL Fo	ootage: 54

HCSPM - Mid Back Patient Chair



СОМ	COL	А	В	С	D	E	F	G	н	I	VICENZA LEATHER
1631	1795	1731	1764	1796	1836	1911	2009	2069	2271	2381	2486
W	D	Н	AH	AW	SD	SH				COM Ya	ardage: 2.5
25.75"	29"	35.5"	24"	2.25"	20.5"	18"				COL Fo	ootage: 45

HCSPM-N - Mid Back Patient Chair w/ NuBax™

F		j	
1	`	1	I N

b	СОМ	COL	A	В	С	D	Е	F	G	Н	I	VICENZA LEATHER
%	1775	1952	1875	1907	1940	1980	2055	2152	2212	2415	2525	2630
luBax	W	D	н	AH	AW	SD	SH				COM Ya	ardage: 2.5
	26.25"	29"	35.5"	24"	1.75"	20.5"	18"				COL Fo	ootage: 45

HCS

Sovereign

Patient chairs are standard with replaceable seat covers. Both back & seat replaceable covers are available for modular seating & dining chairs.

Designer: Zoose Design, LLC

Patient Chairs

HCSP9 - Ottoman

j ene j	СОМ	COL	А	В	С	D	Е	F	G	Н	I	VICENZA LEATHER
	1227	1350	1267	1280	1293	1309	1339	1378	1402	1483	1527	1569
	W	D	н								COM Ya	ardage: 1
	26"	24"	18"								COL Fo	ootage: 18

HCS

Sovereign

HCS

VICENZA

LEATHER

3519

Designer: Zoose Design, LLC

COM

2322

W

29.5"

COL

2555

D

34"

А

2462

Н

32"

В

2508

AH

24.5"

С

2553

AW

D

2609

SD

21"

Lounge

HCSL10 - Open Arm Lounge



HCSL1C - Closed Arm Lounge



HCSL2O - Open Arm Settee

СОМ	COL	A	В	С	D	E	F	G	н	I	VICENZA LEATHER
2620	2882	2820	2885	2950	3030	3180	3375	3495	3900	4120	4330
W	D	н	AH	AW	SD	SH				COM Ya	rdage: 5
29.5"	34"	32"	24.5"		21"	18"				COL Fo	otage: 90

Е

2714

SH

18"

F

2851

G

2935

н

3218

Т

3372

COM Yardage: 3.5

COL Footage: 63

	СОМ	COL	A	В	С	D	Е	F	G	Н	I	VICENZA LEATHER
	3704	4075	3984	4075	4166	4278	4488	4761	4929	5496	5804	6098
-	W 54"	D 34"	H 32"	AH 24.5"	AW	SD 21"	SH 18"					urdage: 7 ootage: 126

HCSL2C - Closed Arm Settee

COM	COL	А	В	С	D	Е	F	G	н	I	VICENZA LEATHER
4001	4401	4341	4451	4562	4698	4953	5284	5488	6177	6551	6908
W	D	Н	AH	AW	SD	SH				COM Ya	ardage: 8.5
54"	34"	32"	24.5"		21"	18"				COL Fo	ootage: 153

Sovereign

HCS

COL Footage: 207

Designer: Zoose Design, LLC

Lounge

HCSL3O - Open Arm Sofa

	СОМ	COL	А	В	С	D	E	F	G	н	I	VICENZA LEATHER
	4295	4725	4695	4825	4955	5115	5415	5805	6045	6855	7295	7715
	W	D	н	AH	AW	SD	SH				COM Ya	ardage: 10
	79"	34"	32"	24.5"		21"	18"				COL Fo	ootage: 180
HCSL3C - Closed Arm Sofa												
	СОМ	COL	А	В	С	D	E	F	G	н	I	VICENZA LEATHER
	4592	5051	5052	5201	5351	5535	5880	6328	6604	7536	8042	8525
	W	D	Н	AH	AW	SD	SH				COM Ya	ardage: 11.5

21"

18"

34" 32" 24.5"

79"

Sovereign

HCS

Designer: Zoose Design, LLC

Recliner

HCSRO - Open Arm Recliner, 3 Position

|--|

СОМ	COL	A	В	С	D	Е	F	G	Н	I	VICENZA LEATHER
3505	3856	3685	3744	3802	3874	4009	4185	4293	4657	4855	5044
W	D	Н	AH	AW	SD	SH				COM Ya	ardage: 4.5
28.5"	35"	42"	24.5"		22"	18"				COL Fo	ootage: 81

HCSRC - Closed Arm Recliner, 3 Position



СОМ	COL	A	В	С	D	E	F	G	Н	I	VICENZA LEATHER
3603	3963	3833	3908	3983	4075	4247	4471	4609	5075	5328	5579
W	D	Н	AH	AW	SD	SH				COM Ya	ardage: 5.75
28.5"	35"	42"	24.5"		22"	18"				COL Fo	ootage: 104

HCSRC-M - Closed Arm Lay Flat Recliner with Pneumatic Assist Mechanism

I	
i ma i k	

СОМ	COL	А	В	С	D	E	F	G	н	I	VICENZA LEATHER
6492	7142	6722	6797	6872	6964	7136	7361	7499	7964	8217	8468
W	D	Н	AH	AW	SD	SH				COM Ya	ardage: 5.75
28.5"	41.6"	44.25"			24"					COL Fo	ootage: 104

HCSGO - Open Arm Glider

COM	COL	А	В	С	D	Е	F	G	н	I	VICENZA LEATHER
2795	3074	2945	2994	3042	3102	3215	3361	3451	3755	3920	4087
W	D	н	AH	AW	SD	SH				COM Ya	ardage: 3.75
28"	35"	42"								COL Fo	ootage: 68

Sovereign

HCS

Designer: Zoose Design, LLC

Pull Up

HCSU100 - Open Arm | Open Back Chair

СОМ	COL	А	В	С	D	Е	F	G	Н	I	VICENZA LEATHER
1631	1795	1681	1698	1714	1734	1771	1820	1850	1951	2006	2068
W 24.5"	D 27"	H 31.5"	AH 25"	AW	SD 21"	SH 18.5"					ardage: 1.25 ootage: 23

HCSU10C - Open Arm | Closed Back Chair

СОМ	COL	A	В	С	D	E	F	G	н	I	VICENZA LEATHER
1631	1795	1691	1711	1730	1754	1799	1858	1894	2015	2081	2144
W	D	Н	AH	AW	SD	SH				COM Ya	ardage: 1.5
24.5"	27"	31.5"	25"		21"	18.5"				COL F	ootage: 27

HCSU1CC - Closed Arm | Closed Back Chair

С	ЮМ	COL	A	В	С	D	E	F	G	н	I	VICENZA LEATHER
1	739	1913	1829	1859	1888	1924	1991	2079	2133	2315	2414	2518
W		D	Н	АН	AW	SD	SH				COM Ya	ardage: 2.25
24	1.5"	27"	31.5"	25"		21"	18.5"					ootage: 41

HCSU1CO - Closed Arm | Open Back Chair

		СОМ	COL	A	В	С	D	E	F	G	Н	Ι	VICENZA LEATHER
		1739	1913	1819	1845	1871	1903	1963	2041	2089	2251	2339	2423
1 1	1 1	W	D	н	AH	AW	SD	SH				COM Ya	ardage: 2
		24.5"	27"	31.5"	25"		21"	18.5"				COL Fo	ootage: 36

Sovereign

HCS

Designer: Zoose Design, LLC

Pull Up

HCSU200 - Open Arm | Open Back Settee

		СОМ	COL	А	В	С	D	Е	F	G	н	I	VICENZA LEATHER
		2409	2650	2519	2555	2591	2635	2717	2825	2891	3113	3234	3359
1 1 1	I	W	D	н	AH	AW	SD	SH				COM Ya	ardage: 2.75
		46"	27"	31.5"	25"		21"	18.5"				COL Fo	ootage: 50

HCSU2OC - Open Arm | Closed Back Settee



4

COI	M COL	A	В	С	D	E	F	G	н	I	VICENZA LEATHER
240	9 2650	2529	2568	2607	2655	2745	2862	2934	3177	3309	3435
W	D	Н	AH	AW	SD	SH				COM Ya	ardage: 3
46"	27"	31.5"	25"		21"	18.5"				COL Fo	ootage: 54

HCSU2CC - Closed Arm | Closed Back Settee

СОМ	COL	А	В	С	D	E	F	G	Н	I	VICENZA LEATHER
2624	2886	2764	2809	2855	2911	3016	3152	3236	3520	3674	3821
					0.5					00111	
W	D	Н	AH	AW	SD	SH				COM Ya	ardage: 3.5
46"	27"	31.5"	25"		21"	18.5"				COL Fo	ootage: 63

HCSU2CO - Closed Arm | Open Back Settee

	 СОМ	COL	A	В	С	D	Е	F	G	Н	I	VICENZA LEATHER
	2516	2767	2646	2688	2730	2782	2880	3006	3084	3348	3491	3637
•	 W	D	н	AH	AW	SD	SH				COM Ya	ardage: 3.25
	46"	27"	31.5"	25"		21"	18.5"				COL Fo	ootage: 59

Sovereign

HCS

Designer: Zoose Design, LLC

Benches

HCSB1 - Single

jest jest j	СОМ	COL	А	В	С	D	E	F	G	н	I	VICENZA LEATHER
	1227	1350	1267	1280	1293	1309	1339	1378	1402	1483	1527	1569
	W	D	Н								COM Ya	ardage: 1
	26"	24"	18"								COL Fo	ootage: 18
HCSB2 - Double												
	СОМ	COL	A	В	С	D	E	F	G	Н	I	VICENZA LEATHER
	2068	2275	2128	2147	2167	2191	2236	2294	2330	2452	2518	2581
	W	D	н								COM Ya	ardage: 1.5
	48"	24"	18"								COL Fo	ootage: 27
HCSB2 - Triple												
, i	СОМ	COL	А	В	С	D	E	F	G	н	Ι	VICENZA LEATHER
	2615	2877	2705	2735	2764	2800	2867	2955	3009	3191	3290	3394
	W	D	Н								COM Ya	ardage: 2.25
	70"	24"	18"								COL Fo	ootage: 41

Sovereign

HCS

Designer:	Zoose	Design,	LLC
------------------	-------	---------	-----

Tables

HCST1	••	D 22"	H 23"	Square
HCST2	••	D 36"	H 17"	Square
HCST3	••	D 56"	H 17"	Rectangular
HCST4	••	D 60"	H 30"	Rectangular

В

997

В

1902

А

1417

A 1847

B Wilsonart Standard Black Laminate

D

2229

D

4402

D

4245

D 4535

C Wilsonart Standard Laminate

С

1503

С

1958

D (2cm) Absolute Black Granite Top

	А	В	С	
ngular	2015	2076	2139	
	А	В	С	
ngular	2097	2160	2224	









Sovereign

HCS

Coordinates with the Sovereign lounge, side chair, bench and table series. Both back & seat replaceable covers are available for modular seating. Modular seating is always specified from left to right facing. Modular units are available in several configurations. Final layout and floor plan must be submitted.

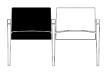
Designer: Zoose Design, LLC

Modular

HCSMSO - Modular Seat Open Back

СОМ	COL	A	В	С	D	Е	F	G	Н	I	VICENZA LEATHER
1018	1120	1068	1084	1100	1120	1158	1207	1237	1338	1393	1455
W	D	Н	AH	AW	SD	SH				COM Ya	ardage: 1.25
21"	27"	31.5"	25"	1.75"	21"	18.5"				COL Fo	ootage: 23

HCSMSC - Modular Seat Closed Back



СОМ	COL	А	В	С	D	Е	F	G	Н	I	VICENZA LEATHER	
1018	1120	1078	1097	1117	1141	1186	1244	1280	1402	1468	1531	
W	D	н	AH	AW	SD	SH				COM Ya	ardage: 1.5	
21"	27"	31.5"	25"	1.75"	21"	18.5"				COL Fo	ootage: 27	

HCSMALO - Modular Left Arm Open

	COM	
	311	
• • •	AH	AW
	25"	1.75"

HCSMACO - Modular Center Arm Open

СОМ	
311	
AH	AW
25"	1.75"

Sovereign


HCS

Coordinates with the Sovereign lounge, side chair, bench and table series. Both back & seat replaceable covers are available for modular seating. Modular seating is always specified from left to right facing. Modular units are available in several configurations. Final layout and floor plan must be submitted.

Designer: Zoose Design, LLC

Modular

HCSMARO - Modular Right Arm Open



HCSMALC - Modular Left Arm Closed

	СОМ	COL	A	В	С	D	Е	F	G	н	Ι	VICENZA LEATHER
	419	461	439	445	452	460	475	494	506	547	569	590
UU	AH 25"	AW 1.75"										ardage: 0.5 ootage: 9

HCSMACC - Modular Center Arm Closed

СОМ	COL	А	В	С	D	Е	F	G	н	Ι	VICENZA LEATHER
419	461	439	445	452	460	475	494	506	547	569	590
AH	AW									COM Y	ardage: 0.5
25"	1.75"									COL F	ootage: 9

HCSMARC - Modular Right Arm Closed

	СОМ	COL	A	В	С	D	Е	F	G	н	I	VICENZA LEATHER
	419	461	439	445	452	460	475	494	506	547	569	590
U I	AH	AW									COM Y	ardage: 0.5
	25"	1.75"									COL F	ootage: 9

Sovereign

Coordinates with the Sovereign lounge, side chair, bench and table series. Both back & seat replaceable covers are available for modular seating. Modular seating is always specified from left to right facing. Modular units are available in several configurations. Final layout and floor plan must be submitted.

Designer: Zoose Design, LLC

Modular

HCSM2OO - Modular Two Seat Unit | Open Arm & Open Back

СОМ	COL	А	В	С	D	Е	F	G	н	I	VICENZA LEATHER
2968	3265	3068	3101	3133	3173	3248	3346	3406	3608	3718	3823
W	D	н	AH	AW	SD	SH				COM Ya	ardage: 2.5
47.25"	27"	31.5"	25"		21"	18.5"				COL Fo	ootage: 45

HCSM3OO - Modular Three Seat Unit | Open Arm & Open Back

СОМ	COL	А	В	С	D	Е	F	G	Н	I	VICENZA LEATHER
4297	4727	4447	4496	4544	4604	4717	4863	4953	5257	5422	5589
W	D	Н	AH	AW	SD	SH				COM Ya	rdage: 3.75
70"	27"	31.5"	25"		21"	18.5"				COL Fo	ootage: 68

HCSM2OC - Modular Two Seat Unit - Open Arm | Closed Back

СОМ	COL	А	В	С	D	Е	F	G	н	I	VICENZA LEATHER	
2968	3265	3088	3127	3166	3214	3304	3421	3493	3736	3868	3994	
W	D	Н	AH	AW	SD	SH				COM Ya	ardage: 3	
47.25"	27"	31.5"	25"		21"	18.5"				COL Fo	ootage: 54	

HCSM3OC - Modular Three Seat Unit - Open Arm | Closed Back

СОМ	COL	А	В	С	D	Е	F	G	н	I	VICENZA LEATHER
4297	4727	4477	4535	4594	4666	4801	4976	5084	5449	5647	5836
W	D	н	AH	AW	SD	SH				COM Ya	ardage: 4.5
70"	27"	31.5"	25"		21"	18.5"				COL Fo	ootage: 81

Sovereign

Coordinates with the Sovereign lounge, side chair, bench and table series. Both back & seat replaceable covers are available for modular seating. Modular seating is always specified from left to right facing. Modular units are available in several configurations. Final layout and floor plan must be submitted.

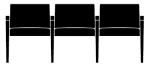
Designer: Zoose Design, LLC

Modular

HCSM2CC - Modular Two Seat Unit | Closed Arm & Closed Back

СОМ	COL	А	В	С	D	Е	F	G	Н	I	VICENZA LEATHER
3292	3621	3462	3517	3572	3640	3768	3934	4036	4380	4567	4755
W	D	Н	AH	AW	SD	SH				COM Ya	ardage: 4.25
47.25"	27"	31.5"	25"		21"	18.5"				COL F	ootage: 77

HCSM3CC - Modular Three Seat Unit | Closed Arm & Closed Back



СОМ	COL	А	В	С	D	Е	F	G	Н	Ι	VICENZA LEATHER
4728	5201	4978	5060	5141	5241	5428	5672	5822	6328	6603	6875
W	D	Н	AH	AW	SD	SH				COM Ya	rdage: 6.25
70"	27"	31.5"	25"		21"	18.5"				COL Fo	ootage: 113

HCSM2CO - Modular Two Seat Unit - Closed Arm | Open Back

СОМ	COL	А	В	С	D	Е	F	G	н	I	VICENZA LEATHER
3292	3621	3442	3491	3539	3599	3712	3858	3948	4252	4417	4584
W	D	Н	AH	AW	SD	SH				COM Ya	urdage: 3.75
47.25"	27"	31.5"	25"		21"	18.5"				COL Fo	ootage: 68

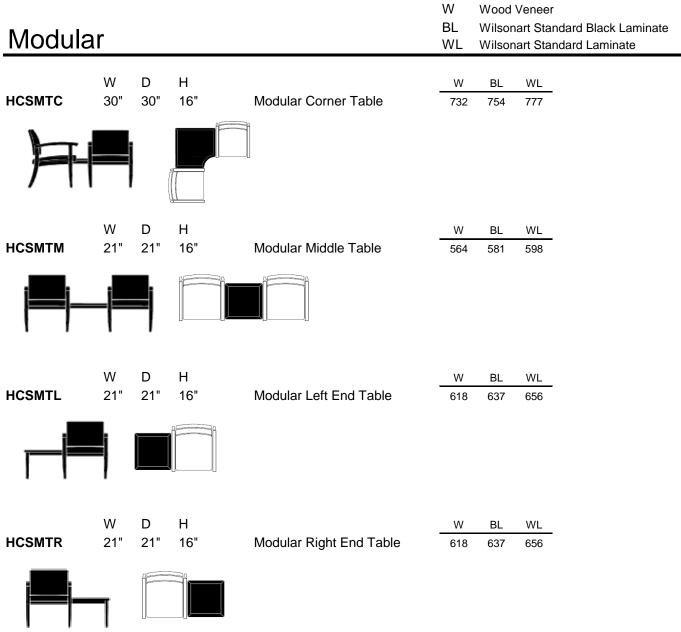
HCSM3CO - Modular Three Seat Unit - Closed Arm | Open Back

СОМ	COL	А	В	С	D	Е	F	G	н	I	VICENZA LEATHER
4728	5201	4948	5020	5091	5179	5344	5559	5691	6136	6378	6609
W	D	н	AH	AW	SD	SH				COM Ya	ardage: 5.5
70"	27"	31.5"	25"		21"	18.5"				COL Fo	ootage: 99

Sovereign

Coordinates with the Sovereign lounge, side chair, bench and table series. Both back & seat replaceable covers are available for modular seating. Modular seating is always specified from left to right facing. Modular units are available in several configurations. Final layout and floor plan must be submitted.

Designer: Zoose Design, LLC



ICS

HCW

Designer: Zoose Design, LLC

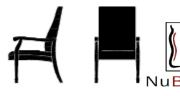
Patient Chairs

HCWPH - High Back Patient Chair

F		

COL	А	В	С	D	E	F	G	Н	Ι	VICENZA LEATHER
1997	1935	1974	2013	2061	2151	2268	2340	2583	2715	2841
D	Н	AH	AW	SD	SH				COM Ya	ardage: 3
29"	42.5"	25"		19"	18"				COL Fo	ootage: 54
	1997 D	1997 1935 D H	1997 1935 1974 D H AH	1997 1935 1974 2013 D H AH AW	1997 1935 1974 2013 2061 D H AH AW SD	1997 1935 1974 2013 2061 2151 D H AH AW SD SH	1997 1935 1974 2013 2061 2151 2268 D H AH AW SD SH	1997 1935 1974 2013 2061 2151 2268 2340 D H AH AW SD SH SH	1997 1935 1974 2013 2061 2151 2268 2340 2583 D H AH AW SD SH	1997 1935 1974 2013 2061 2151 2268 2340 2583 2715 D H AH AW SD SH COM Ya

HCWPH-N - High Back Patient Chair w/ NuBax™



_	СОМ	COL	А	В	С	D	Е	F	G	н	I	VICENZA LEATHER	
\$	1957	2152	2077	2116	2155	2203	2293	2410	2482	2725	2857	2983	
	W	D	Н	AH	AW	SD	SH				COM Ya	ardage: 3	
ра	× 23"	29"	42.5"	25"		19"	18"				COL Fo	ootage: 54	

HCWPM - Mid Back Patient Chair

СОМ	COL	А	В	С	D	Е	F	G	Н	I	VICENZA LEATHER
1755	1931	1855	1888	1920	1960	2035	2133	2193	2395	2505	2610
W	D	Н	AH	AW	SD	SH				COM Ya	ardage: 2.5
23"	29"	35.5"	25"		19"	18"				COL Fo	ootage: 45

HCWPM-N - Mid Back Patient Chair w/ NuBax™



_	СОМ	COL	А	В	С	D	E	F	G	н	I	VICENZA LEATHER
š	1899	2089	1999	2031	2064	2104	2179	2276	2336	2539	2649	2754
Ľ	W	D	н	AH	AW	SD	SH				COM Ya	ardage: 2.5
luBax	23"	29"	35.5"	25"		19"	18"				COL Fo	otage: 45

HCW

Designer: Zoose Design, LLC

Patient Chairs

HCWP9 - Ottoman



	СОМ	COL	А	В	С	D	E	F	G	Н	I	VICENZA LEATHER
_	1403	1543	1443	1456	1469	1485	1515	1554	1578	1659	1703	1745
	N 25"	D 22.5"	H 18"									ardage: 1 potage: 18

HCW

VICENZA

LEATHER

3566

Designer: Zoose Design, LLC

Lounge

HCWL10 - Open Arm Lounge



COM

2369

W

29.5"

COL

2606

D

33"

А

2509

Н

32.5"

в

2555

AH

24.5"

С

2600

AW

D

2656

SD

21"

HCWL1C - Closed Arm Lounge



HCWL20 - Open Arm Settee

СОМ	COL	A	В	С	D	E	F	G	Н	I	VICENZA LEATHER
2630	2893	2830	2895	2960	3040	3190	3385	3505	3910	4130	4340
W	D	н	AH	AW	SD	SH				COM Ya	rdage: 5
29.5"	33"	32.5"	24.5"		21"	18"				COL Fo	otage: 90

F

2898

G

2982

н

3265

Т

3419

COM Yardage: 3.5

COL Footage: 63

Е

2761

SH

18"

СОМ	COL	A	в	С	D	E	F	G	Н	I	VICENZA LEATHER
3831	4215	4111	4202	4293	4405	4615	4888	5056	5623	5931	6225
W 54"	D 33"	H 32.5"	AH 24.5"	AW	SD 21"	SH 18"					ardage: 7 potage: 126

HCWL2C - Closed Arm Settee

	•	

СОМ	COL	A	В	С	D	Е	F	G	Н	Ι	VICENZA LEATHER
4126	4539	4466	4577	4687	4823	5078	5410	5614	6302	6676	7033
W	D	Н	AH	AW	SD	SH				COM Ya	ardage: 8.5
54"	33"	32.5"	24.5"		21"	18"				COL Fo	ootage: 153

www.charlesalaninc.com

HCW

Designer: Zoose Design, LLC

Lounge

HCWL30 - Open Arm Sofa

	СОМ	COL	А	В	С	D	E	F	G	н	I	VICENZA LEATHER
	4621	5083	5021	5151	5281	5441	5741	6131	6371	7181	7621	8041
	W	D	н	AH	AW	SD	SH				COM Ya	ardage: 10
	79"	33"	32.5"	24.5"		21"	18"				COL Fo	ootage: 180
HCWL3C - Closed Arm Sofa												
	СОМ	COL	А	В	С	D	E	F	G	Н	Ι	VICENZA LEATHER
	4918	5410	5378	5528	5677	5861	6206	6655	6931	7862	8368	8851
	W	D	н	AH	AW	SD	SH				COM Ya	ardage: 11.5
	79"	33"	32.5"	24.5"		21"	18"				COL Fo	ootage: 207

HCW

Designer: Zoose Design, LLC

Recliner

HCWRO - Open Arm Recliner, 3 Position

|--|--|

СОМ	COL	А	В	С	D	Е	F	G	Н	I	VICENZA LEATHER
3596	3956	3776	3835	3893	3965	4100	4276	4384	4748	4946	5135
W 28"	D 35"	H 42"	AH 24.5"	AW	SD 22"	SH 18"					ardage: 4.5 botage: 81

HCWRC - Closed Arm Recliner, 3 Position



СОМ	COL	A	В	С	D	E	F	G	н	I	VICENZA LEATHER
3659	4025	3889	3963	4038	4130	4303	4527	4665	5131	5384	5635
W	D	н	AH	AW	SD	SH				COM Ya	ardage: 5.75
28"	35"	42"	24.5"		22"	18"				COL Fo	ootage: 104

HCWRC-M - Closed Arm Lay Flat Recliner with Pneumatic Assist Mechanism

СОМ	COL	А	в	С	D	Е	F	G	н	I	VICENZA LEATHER
6543	7197	6773	6848	6922	7014	7187	7411	7549	8015	8268	8519
W	D	Н	AH	AW	SD	SH				COM Ya	rdage: 5.75
28"	38"	44.25"			24"					COL Fo	otage: 104

HCWGO - Open Arm Glider

· · · · ·	

СОМ	COL	А	В	С	D	E	F	G	н	I	VICENZA LEATHER
2845	3130	2995	3044	3093	3153	3265	3412	3502	3805	3970	4137
W	D	Н	AH	AW	SD	SH				COM Ya	ardage: 3.75
28"	35"	42"								COL Fo	ootage: 68

HCW

Designer: Zoose Design, LLC

Pull Up

HCWU100 - Open Arm | Open Back Chair

Ħ	
---	--

COM	COL	A	В	С	D	E	F	G	н	Ι	VICENZA LEATHER
1611	1772	1661	1677	1693	1713	1751	1799	1829	1931	1986	2048
10/	D		АН	AW	SD	<u>ен</u>				COMV	rdogo: 1 05
W	D	Н	АП	Avv	5D	SH				COIVI Ya	ardage: 1.25
23.75"	27.5"	32.5"	25.5"		20"	18"				COL Fo	ootage: 23

HCWU10C - Open Arm | Closed Back Chair



СОМ	COL	А	В	С	D	E	F	G	н	I	VICENZA LEATHER
1611	1772	1671	1690	1710	1734	1779	1837	1873	1995	2061	2124
W	D	Н	AH	AW	SD	SH				COM Ya	ardage: 1.5
23.75"	27.5"	32.5"	25.5"		20"	18"				COL Fo	ootage: 27

HCWU1CC - Closed Arm | Closed Back Chair

P		

СОМ	COL	А	В	С	D	Е	F	G	Н	Ι	LEATHER	
1825	2007	1925	1957	1990	2030	2105	2202	2262	2465	2575	2604	
W	D	н	AH	AW	SD	SH				COM Ya	ardage: 2.5	
23.75"	27.5"	32.5"	25.5"		20"	18"				COL Fo	ootage: 41	

HCWU1CO - Closed Arm | Open Back Chair

СОМ	COL	А	В	С	D	Е	F	G	Н	Ι	VICENZA LEATHER
1825	2007	1905	1931	1957	1989	2049	2127	2175	2337	2425	2509
W	D	н	AH	AW	SD	SH				COM Ya	ardage: 2
23.75"	27.5"	32.5"	25.5"		20"	18"				COL Fo	ootage: 36

VICENZA

HCW

Designer: Zoose Design, LLC

Pull Up

HCWU200 - Open Arm | Open Back Settee

		COM	COL	А	В	С	D	Е	F	G	н	I	VICENZA LEATHER	
ſ ─-ĭ		2416	2657	2526	2562	2597	2641	2724	2831	2897	3120	3241	3366	
1 1	1 1	W	D	н	AH	AW	SD	SH				COM Ya	ardage: 2.75	
		43.5"	27.5"	32.5"	25.5"		20"	18"				COL Fo	ootage: 50	

HCWU2OC - Open Arm | Closed Back Settee



СОМ	COL	А	В	С	D	E	F	G	Н	Ι	VICENZA LEATHER
2416	2657	2536	2575	2614	2662	2752	2869	2941	3184	3316	3442
W	D	Н	AH	AW	SD	SH				COM Ya	ardage: 3
43.5"	27.5"	32.5"	25.5"		20"	18"				COL Fo	ootage: 54

HCWU2CC - Closed Arm | Closed Back Settee

СОМ	COL	А	в	С	D	Е	F	G	н	I	VICENZA LEATHER
2630	2893	2770	2815	2861	2917	3022	3158	3242	3526	3680	3827
W	D	н	AH	AW	SD	SH				COM Ya	ardage: 3.5
43.5"	27.5"	32.5"	25.5"		20"	18"				COL Fo	ootage: 63

HCWU2CO - Closed Arm | Open Back Settee

СОМ	COL	А	В	С	D	Е	F	G	н	I	VICENZA LEATHER
2630	2893	2760	2802	2844	2896	2994	3121	3199	3462	3605	3751
	_										
W	D	Н	AH	AW	SD	SH				COM Ya	ardage: 3.25
43.5"	27.5"	32.5"	25.5"		20"	18"				COL Fo	ootage: 59

HCW

Designer: Zoose Design, LLC

Benches

HCWB1 - Single

<u>ب</u>	, -,	СОМ	COL	A	В	С	D	Е	F	G	н	Ι	VICENZA LEATHER
Н	H	1403	1543	1443	1456	1469	1485	1515	1554	1578	1659	1703	1745
		W 25"	D 22.5"	H 18"									ardage: 1 potage: 18
HCWB2 -	Double	23	22.5	10								COLIN	Jolage. 10
P	; ;	COM	COL	A	В	С	D	E	F	G	н	Ι	VICENZA LEATHER
Н		2280	2509	2340	2360	2379	2403	2448	2507	2543	2664	2730	2793
		W	D	н								COM Ya	ardage: 1.5
		47"	22.5"	18"								COL Fo	ootage: 27
HCWB2 -	Triple												
i ang	;;	СОМ	COL	A	В	С	D	E	F	G	н	Ι	VICENZA LEATHER
H		2852	3137	2942	2971	3001	3037	3104	3192	3246	3428	3527	3631
		W	D	н								COM Ya	ardage: 2.25
		69"	22.5"	18"								COL Fo	ootage: 41

HCW

Designer: Z	oose	Desi	gn, LLC		А	Venee	r		
					В				Black Laminate
Tables					С				aminate
Tables					D	(zcm)	Absolu		Granite Top
	W	D	Н		А	В	С	D	
HCWT1	22"	22"	22"	Square	1488	1533	1578	2301	
				oquaro	1400	1000	1070	2001	
	W	D	Н		А	В	С	D	
HCWT2	36"	36"	16"	Square	1939	1997	2057	4624	
	W	D	Н		Α	В	С	D	
HCWT3	24"	54"	16"	Rectangular	2115	2177	2243	4456	
	W	D				-	•	-	
HCWT4	vv 18"	D 26"	H 22"	Rectangular	A 1511	B 1556	C 1602	D 2448	
1101114	10	20	22	Rectangular	1511	1550	1002	2440	
				1 1 1	1				
				<u> </u>	- i				
				1 1 1					

Winston

HCW

Designer: Zoose Design, LLC

Modular

HCWMSO - Modular Seat Open Back

											VICENZA
COM	COL	Α	В	С	D	Е	F	G	н	I	LEATHER
1018	1120	1068	1084	1100	1120	1158	1207	1237	1338	1393	1455
W	D	Н	AH	AW	SD	SH				COM Ya	ardage: 1.25
20"	27.5"	32.5"	25.5"		20"	18"				COL Fo	ootage: 23

HCWMSC - Modular Seat Closed Back

1 1

СОМ	COL	А	В	С	D	E	F	G	Н	Ι	VICENZA LEATHER
1018	1120	1078	1097	1117	1141	1186	1244	1280	1402	1468	1531
W	D	Н	AH	AW	SD	SH				COM Ya	ardage: 1.5
20"	27.5"	32.5"	25.5"		20"	18"				COL Fo	ootage: 27

HCWMALO - Modular Left Arm Open

СОМ
314
AH AW
25.5" 1.75"

HCWMACO - Modular Center Arm Open

		M					
	314	1					
I	AH	AW					
		1.75"					

HCW

Designer: Zoose Design, LLC

Modular

HCWMARO - Modular Right Arm Open



COM	
314	
AH	AW
25.5"	1.75"

HCWMALC - Modular Left Arm Closed

СОМ	COL	A	В	С	D	E	F	G	н	Ι	VICENZA LEATHER
422	464	442	448	455	463	478	497	509	550	572	593
AH	AW									COM Y	ardage: 0.5
25.5"	1.75"									COL F	ootage: 9

HCWMACC - Modular Center Arm Closed

COM	COL	A	В	С	D	Е	F	G	н	I	VICENZA LEATHER
422	464	442	448	455	463	478	497	509	550	572	593
AH	AW									COM Y	ardage: 0.5
25.5"	1.75"									COL F	ootage: 9

HCWMARC - Modular Right Arm Closed

COM	COL	A	В	С	D	Е	F	G	н	I	VICENZA LEATHER
422	464	442	448	455	463	478	497	509	550	572	593
AH	AW									COM Y	ardage: 0.5
25.5"	1.75"									COL F	ootage: 9

HCW

Designer: Zoose Design, LLC

Modular

HCWM2OO - Modular Two Seat Unit | Open Arm & Open Back

СОМ	COL	A	В	С	D	Е	F	G	н	I	VICENZA LEATHER
2978	3276	3078	3110	3143	3183	3258	3355	3415	3618	3728	3833
W	D	н	AH	AW	SD	SH				COM Ya	ardage: 2.5
46"	27.5"	32.5"	25.5"		20"	18"				COL Fo	ootage: 45

HCWM3OO - Modular Three Seat Unit | Open Arm & Open Back

|--|--|--|

_j__j__j

СОМ	COL	А	В	С	D	E	F	G	Н	I	VICENZA LEATHER
4310	4741	4460	4508	4557	4617	4730	4876	4966	5270	5435	5602
W	D	Н	AH	AW	SD	SH				COM Ya	ardage: 3.75
68"	27.5"	32.5"	25.5"		20"	18"				COL Fo	ootage: 68

HCWM2OC - Modular Two Seat Unit - Open Arm | Closed Back

СОМ	COL	A	В	С	D	Е	F	G	н	I	VICENZA LEATHER	
2978	3276	3098	3137	3176	3224	3314	3431	3503	3746	3878	4004	
W	D	н	AH	AW	SD	SH				COM Ya	ardage: 3	
46"	27.5"	32.5"	25.5"		20"	18"				COL Fo	ootage: 54	

HCWM3OC - Modular Three Seat Unit - Open Arm | Closed Back

СОМ	COL	А	в	С	D	Е	F	G	н	I	VICENZA LEATHER
4310	4741	4490	4548	4607	4679	4814	4989	5097	5462	5660	5849
W	D	н	AH	AW	SD	SH				COM Ya	ardage: 4.5
68"	27.5"	32.5"	25.5"		20"	18"				COL Fo	ootage: 81

HCW

Designer: Zoose Design, LLC

Modular

HCWM2CC - Modular Two Seat Unit | Closed Arm & Closed Back

СОМ	COL	A	В	С	D	E	F	G	н	Ι	VICENZA LEATHER
3302	3632	3472	3527	3582	3650	3778	3943	4045	4390	4577	4765
W	D	н	AH	AW	SD	SH				COM Ya	rdage: 4.25
46"	27.5"	32.5"	25.5"		20"	18"				COL Fo	otage: 77

HCWM3CC - Modular Three Seat Unit | Closed Arm & Closed Back

-			_
•		•	•

СОМ	COL	A	В	С	D	Е	F	G	н	I	VICENZA LEATHER
4741	5215	4991	5073	5154	5254	5441	5685	5835	6341	6616	6888
W	D	Н	AH	AW	SD	SH				COM Ya	rdage: 6.25
68"	27.5"	32.5"	25.5"		20"	18"				COL Fo	ootage: 113

HCWM2CO - Modular Two Seat Unit - Closed Arm | Open Back

СОМ	COL	А	В	С	D	Е	F	G	н	I	VICENZA LEATHER
3302	3632	3452	3500	3549	3609	3722	3868	3958	4262	4427	4594
W	D	н	AH	AW	SD	SH				COM Ya	ardage: 3.75
46"	27.5"	32.5"	25.5"		20"	18"				COL Fo	ootage: 68

HCWM3CO - Modular Three Seat Unit - Closed Arm | Open Back

	СОМ	COL	А	В	С	D	Е	F	G	н	I	VICENZA LEATHER
_	4741	5215	4961	5033	5104	5192	5357	5572	5704	6149	6391	6622
N	N	D	н	AH	AW	SD	SH				COM Ya	ardage: 5.5
6	68"	27.5"	32.5"	25.5"		20"	18"				COL Fo	ootage: 99

Winston

HCW

Designer: 2	Zoose	Desi	ign, LLC				
					W BL		Veneer hart Standard Black Laminate
Modula	ar				WL		hart Standard Laminate
	W	D	Н		W	BL	WL
HCWMTC	30"	30"	16"	Modular Corner Table	1127	793	817
F							
	W	D	Н		W	BL	WL
НСШМТМ	21"	21"	16"	Modular Middle Table	646	666	685
 -							
	W	D	Н		W	BL	WL
HCWMTL	21"	21"	16"	Modular Left End Table	700	721	743
 							
	W	D	н		W	BL	WL
HCWMTR	21"	21"	16"	Modular Right End Table	700	721	743
	-1						